Shri Vijaysinha Yadav College, peth Vadgaon.

Department of Sociology Activity Report 2021 22

1)Name of Activity: __Use of ICT

2) Duration: Academic Year 2021_2022
3) Target Group: __B.A.1,2and 3 Students.

4) Number of Students: 140

5)Use of ICT:

- 1) Google Classroom
- 2) Whats apps
- 3) Video
- 4) Blog
- 5)Web site s
- 6) Google meet

5)PO: To develop knowledge of ICT used

7)PSO: 1)To develop tecnics of ICT used

2)To develop knowledge of Sociology

3)To develop knowledge of ICT.

"माहिती अदान_प्रदान मध्ये तंत्रज्ञानाचा वापर उपक्रम अहवाल"

(Use of ICT Activity Report)2021 2022


आजन्या विज्ञान तंत्रज्ञानाच्या युगात अध्यापन व अध्ययन करत असताना, ज्ञान व माहितीचे आदान प्रदान करत असताना वर्तमान काळात तंत्रज्ञानाचा वापर वाढत आहे व तो आवश्यकही आहे. कोरोना काळात ही बाब अधिक अधोरेखित ज्ञालेली दिसते. समाजशास्त्र विभागाच्या माध्यमातूनही समाजशास्त्रीय ज्ञान व माहिती यांची विद्यार्थांना अधिक ची माहिती व ज्ञान देण्यासाठी व विद्यार्थांच्या सोथीसाठी विज्ञान तंत्रज्ञानाचा वापर केला जातो. श्रैक्षणिक वर्ष 2021_22 मध्ये सुद्धा ज्ञान व माहिती अदान प्रधानासाठी विविध प्रकारच्या तंत्रज्ञानात्मक घटकांचा वापर करण्यात आता. विभागाचे डॉक्टर अशोक चव्हाण आणि डॉक्टर प्रभाकर निसर्ग ध यांनी ज्ञान व माहिती अदान-प्रधानामध्ये तंत्रज्ञानाचा वापर हा उपक्रम राबवला त्यासाठी पुढील तंत्रज्ञानात्मक घटकांचा वापर करण्यात आला.


- 1) गुगत वतासरूम
- 2) व्हाट्सअप
- 3) व्हिडिओ
- 4) ब्लॉग
- 5) वेबसाईट
- 6) गुगल मिट

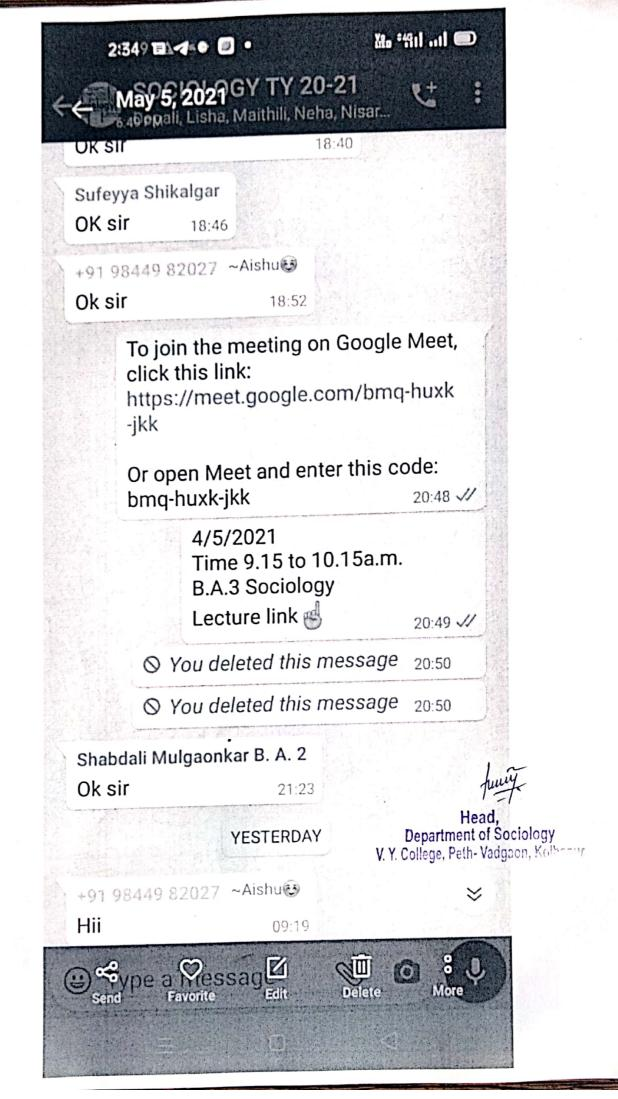
विद्यार्थ्यांना आयसीटीचा वापर करण्याचे ज्ञान प्राप्त न्हावे, आय सी टी संदर्भातील टेकनिक बाबत त्यांना प्रशिक्षण मिळावे हा या उपक्रमामागील उद्देश होता. या माध्यमातून विद्यार्थ्यांचा सर्वांगीण विकास हा मुख्य उद्देश होता.

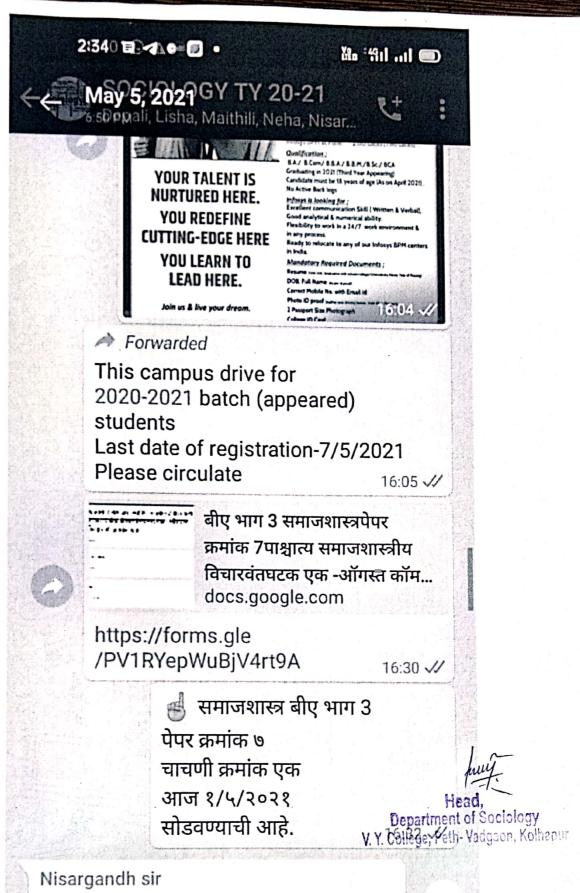
1

Head,
Department of Sociology
V. Y. College, Peth-Vadgaon, Kohamur






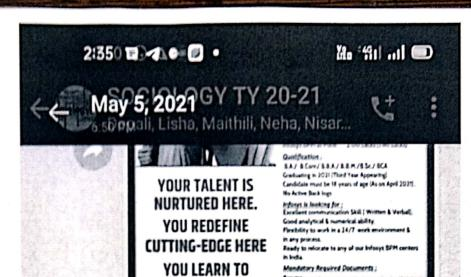




Forwarded

आपल्या महाविद्यालयातील बी. ए. व बी. एससी.





Forwarded

LEAD HERE.

This campus drive for 2020-2021 batch (appeared) students Last date of registration-7/5/2021 Please circulate 16:05 🗸

वीए भाग 3 समाजशास्त्रपेपर क्रमांक 7पाश्चात्य समाजशास्त्रीय विचारवंतघटक एक -ऑगस्त कॉम... docs.google.com

https://forms.gle /PV1RYepWuBjV4rt9A

16:30 4/



🤞 समाजशास्त्र बीए भाग 3

पेपर क्रमांक ७ चाचणी क्रमांक एक आज १/५/२०२१ सोडवण्याची आहे.

Department of Sociology V. Y. College, Peth-Vadgaon, Kolhapur

Nisargandh sir

Forwarded

आपल्या महाविद्यालयातील बी. ए. व बी. एससी.















May 5, 2027 GY TY 20-21

हे Time table C.English च्या group वर पोवार सरांनी send केलं आहे जर कोणाला शंका असतील तर University website वर time table पाहणे

Lisha Kamble

Shabdali Mulgaonkar B. A. 2

■ BA Revised Final Prog Sem V only October 2020 CBCS.pdf (5 pages)



This one

17:11

MAY 3, 2021

बीए भाग 3 समाजशास्त्रपेपर क्रमांक सातघटक 3 कार्ल मार्क्सचाचणी क्रमांक 3

docs.google.com

https://forms.gle /i67k1RWUbmWr2VV9A


09:26 🕢

🤞 समाजशास्त्र बीए भाग 3

पेपर क्रमांक 7 चाचणी क्रमांक 3 आज 3/5/2021 सोडवण्याची आहे .

Head,
Department of Sociology
V. Y. College, Peth- Vadgaon, Kolhapur
09:29


+91 98449 82027 ~Aishu&
















औ सेमिस्टर 2 पेपर क्रमांक 2 च संभाव्य प्रश्न 2 जून लाच पाठवले आहे आज पुन्हा एकदा पाठवत आहे

4:24 PM 🗸

June 15, 2022

सेमिस्टर 2 पेपर क्रमांक 2 दिनांक 16/6/2022 रोजी सकाळी 10.30 ते 1 या वेळेत होणाऱ्या"उपयोजित समाजशास्त्र"या पेपरचे प्रश्नपत्रिका स्वरूप पूर्वी दिले आहे पुन्हा एकदा माहितीसाठी ते देत आहोत

प्रश्न क्रमांक एक__वस्तुनिष्ठ बहुपर्यायी प्रश्न एकूण दहा 10 गुण प्रश्न क्रमांक दोन__टिपा लिहा (सहा पैकी कोणत्याही चार) प्रत्येकी पाच गुण एकूण गुण 20 प्रश्न क्रमांक 3__दीर्घोत्तरी प्रश्न (कोणताही एक) एकूण गुण 10 प्रश्न क्रमांक 4__दीर्घोत्तरी प्रश्न (कोणताही एक)

Head,
Department of Sociology
V. Y. College, Peth- Vadgaon, Kolhapur





एकूण गुण 10











October 25, 2021

You created group "B A I 2021- 2022 Soci. "

January 20, 2022

+91 92093 42545 joined using this group's invite link

January 21, 2022



Meet

Real-time meetings by Google. U... meet.google.com



To join the meeting on Google Meet, click this link: https://meet.google.com/rxw-awqy-dyh

Or open Meet and enter this code: rxw-awqy-dyh 9:56 AM 🗸

Today Lecture link 9:57 AM 🗸

Friday 21/1/2022 B.A.1 Lecture Time 11 a.m.

Head,
Department of Sociology
9: 484 Gollege, Peth-Vadgaon

+91 70830 40289 left

January 24 2022










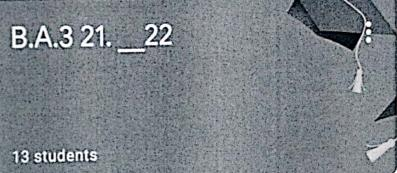







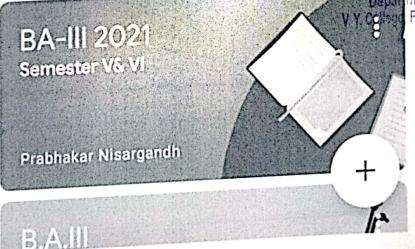
፧












Google Class Room

		Development of the last to the	Control of the Contro
- 1.0.18 Str	Berbert British British provide	Production of the control of the con	
60	and the second second		M.
	Y 111 - 3031 - 2032	Control of the Contro	
·	-		
	English at a Separate	on making the section is the section of	
entrantantantantantan		COLUMN TO A STATE OF THE PARTY	
3 PH	LA ACCRECATION DAYS AND	Why long to proper the same at a large	
S took S took		The state of the s	E One technolis
= BA-40-2021-2022	Street Cimerus P	naghe Grades	⊕ # 0 i
- manual total t			
	Teachers		1 1 1 1
	reactions	_	
	Problem Mangards		
			1
	Students	Landon &	I
		and the second s	
	Action -	4	•
	□		9
	- O Northway	I .	
	April Pression	ī	
	(A) NUMBER BOOKER		
	Q) NEWEY BROADS		. 4
	□		6
	Digital land		•

E Fire Dans Course	Process for NGOs	Stream Classourk People Grades	⊗ # 0
	ICT and Fu	nding Process For NGOs	
	Five Days Course	© Annual solution is also uses	0
		The state of the s	
	© Western to streams	Problem Number of the second posted a second property find being most	
	Com code fojév45 []	Publisher Navegorth proted a new assignment. End Assignment Art 12 807 (form of 14, 501) (i) Publisher Navegorth posted a new assignment Assignment -OS Art 12 307)	1

Head,
Department of Sociology
V. Y. College, Peth-Vadgas

Blog



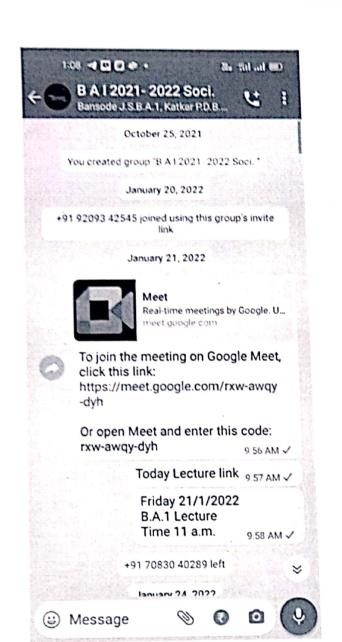


Head,
Department of Sociology
V. Y. College, Peth- Vadgaon, Kulture

YouTube



Head,
Department of Sociology
V. Y. College, Peth-Vadgaon, Kolhapur



-

0

0



🔳 सेमिस्टर 2 पेपर क्रमांक 2 च संभाव्य प्रश्न 2 जुन लाच पाठवले आहे आज पुन्हा एकदा पाठवत आहे

424 PM V

June 15, 2022

सेमिस्टर 2 पेपर क्रमांक 2 दिनांक 16/6/2022 रोजी सकाळी 10.30 ते 1 या वेळेत होणाऱ्या"उपयोजित समाजशास्त्र"या पेपरचे प्रश्नपत्रिका स्वरूप पूर्वी दिले आहे पुन्हा एकदा माहितीसाठी ते देत आहोत

प्रश्न क्रमांक एक_वस्तुनिष्ठ बहुपर्यायी प्रश्न एकुण दहा 10 गुण प्रश्न क्रमांक दोन_टिपा लिहा (सहा पैकी कोणत्याही चार) प्रत्येकी पाच गुण एकूण गुण 20 प्रश्न क्रमांक 3_दीर्घोत्तरी प्रश्न (कोणताही एक) एकुण गुण 10 प्रश्न क्रमांक 4_दीर्घोत्तरी प्रश्न (कोणताही एक) एकूण गुण 10 7.13 AM

(a) Message






0



Department of Sociology M-11 11 1.

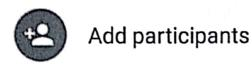


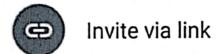
- Encryption

 Messages and calls are end-to-end encrypted. Tap to learn more.
- C: Disappearing messages
 Off
- Group settings

22 participants

Q







You

Hey there! I am using WhatsApp.



Nisargandh sir

Hey there! I am using WhatsApp.



View all (19 more)

Head,
Department of Sociology
V. Y. College, Peth-Vadgaon, Kolhapur

0

Shri Vijaysinha Yadav College, Pethvadgoan

Department of Physics

ICT use report: 2021-22

Google Classroom links

B. Sc. I

https://classroom.google.com/c/NDQ1MzA1NzE00DQz?cjc=ket3tb7

B. Sc. II

https://classroom.google.com/c/NDQ1MzA1MDQz0TU2?cjc=zxexnew

B. Sc. III

https://classroom.google.com/c/MjI3NDczMTIxNjY0?cjc=nfs6yzp

Use of LCD Projector



Whatsapp group links

B.Sc.I

https://chat.whatsapp.com/CKJikOaG0WH8FpL7uJeXgW

B.Sc.II

https://chat.whatsapp.com/JoCyp7QFX0I4BB24MeeOkS

B.Sc.III

https://chat.whatsapp.com/HoiE7U2pFTW8VjqQP3r4IN

Shri Vijaysinha Yadav College, Peth Vadgaon, Dist. Kolhapur Department of Geography

Report of Information and Communication Technology (ICT)2021-22

Our department has used various methods of ICT during teaching-learning and evaluation process. There are various kinds of material and software such as e-books, articles, ppt, audio. video, discipline-wise information. subject-wise data, availability of study material on websites and along with Microsoft word, excel. Power Point, Google meet, Google form, Google Classroom, Google Earth, QGIS etc. softwares used for data processing.

Considering the above components, the departmental faculties were made available all these facilities to the students. Beside this faculties were prepared their own ICT material according to the subject matter of teaching and learning.

Objectives:


- 1) To aware students with new educational technology.
- 2) To teach complicated subject matter with the help of ICT.
- 3) To understand teaching modules and sub-modules.
- 4) To aware the students about software and their applications.

Outcomes:

- 1) The students became aware about the new educational technology in Geography.
- 2) It becomes easier to teach complicated subject matter with the help of ICT.
- 3) The students understood teaching modules and sub-modules in short time.
- 4) The students were aware about the software and their applications.

The faculty-wise details of the ICT have been given as following:

Sr.	Name of the faculty	Particular of ICT					
No.		PPT	YouTube	Google	Google	E-books	Software
				Classroom	Form		
1	Dr. B. S. Jadhav	73	14	04	00	18	17
2	Prof. M. A. Patil	36	00	12	01	24	18
3	Dr. D. J. Bhandare	50	53	04	02	120	50
Total		159	67	20	03	162	50



Head
Department of Geography
Shri. Vijaysinha Yadav College
Peth Vadgaon, Dist. Kolhapur.

SHRI VIJAYSINHA YADAV COLLEGE, PETH VADGAON, DIST. KOLHAPUR

Department of Geography

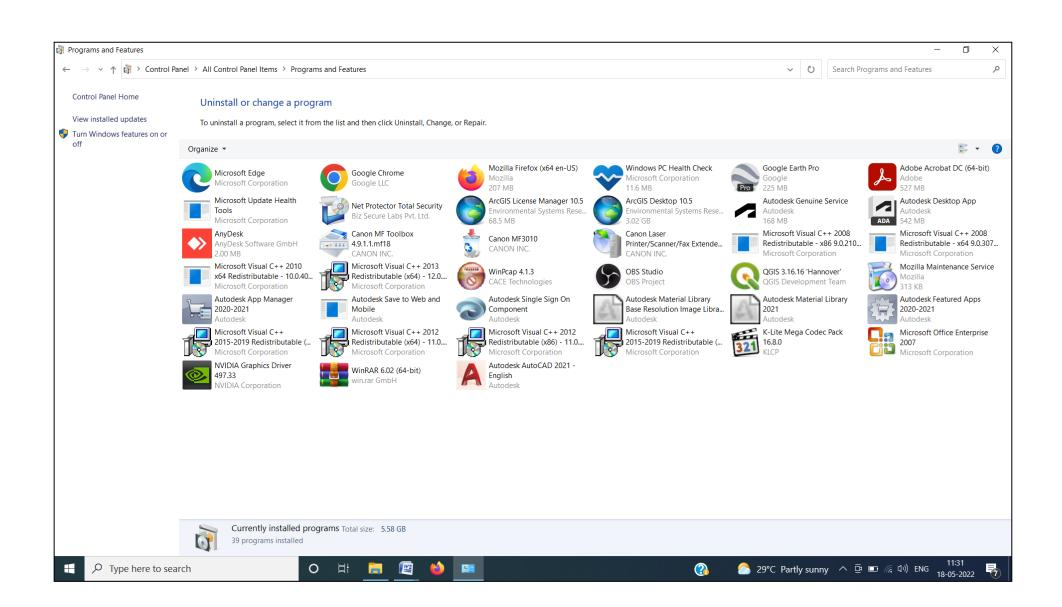
Faculty-wise ICT used

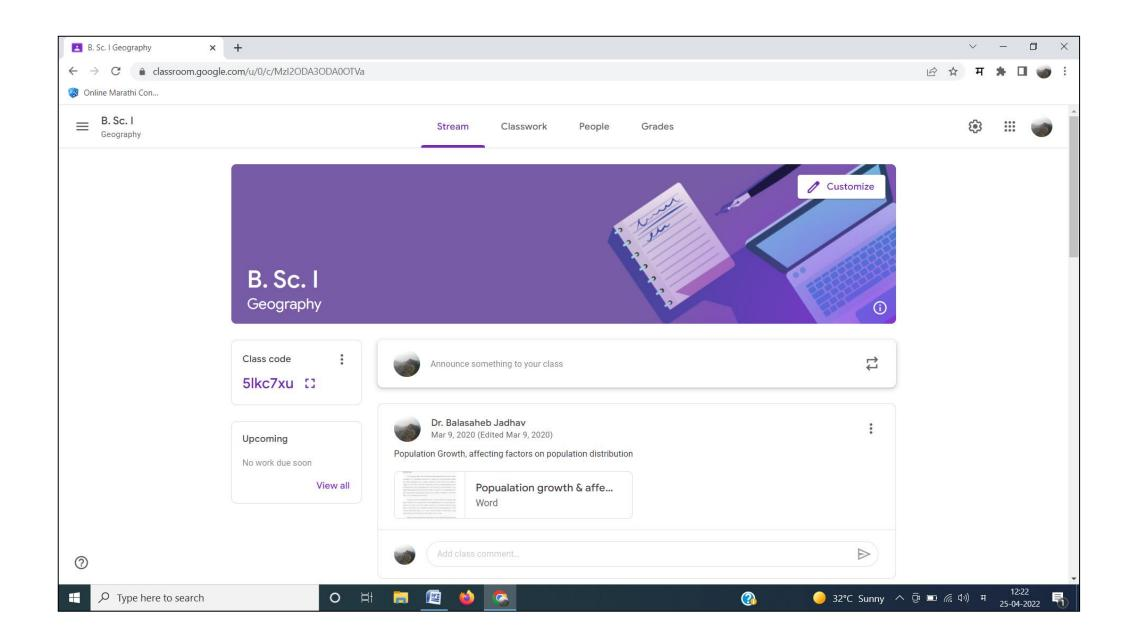
	Dr. B. S. Jadhav						
Sr. No.	Class	PPT	YouTube	Google Classroom			
1	B. A. II	Module I Soil GeographyModule II Soil Geography	https://youtu.be/eqaEf7ycuRc				
		Module III Soil GeographyModule III & IV Soil Geography	https://youtu.be/ Nqs9HzdcEM				
		Module I OceanographyModule II OceanographyModule III & IV Oceanography	https://youtu.be/R7Lj4iop8WM				
		 States of India Module I Geography of India 	https://youtu.be/PTKqnfw5mjg				
		 Module I Coography of India Module I Location of India Module I Himalayan Mountain Division 	https://youtu.be/cnWXtthyI54	https://classroom.google.com/u/0/h			
		Module I Plane Division of IndiaModule I Plateau Zone of India	https://youtu.be/uWcHFSZIhhw				
		Module I Coastal Region of IndiaModule I Islands of India	https://youtu.be/YxuWtMo3scE				
2	B. A. III	 Module I Climate (India) Module I Drainage Patterns in India Module I Drainage 	https://youtu.be/3TSEx_yKP88				
		Module I to IV Geog of IndiaModule I Economic Geography	https://youtu.be/z54cbYy7SnE				
		 Module I Eco Geog Classification of Industry Module I Eco Geog Concept of Manufacturing Region 	https://youtu.be/UMpAh1tirLA				
		 Weber's Theory Industrial Location 	https://youtu.be/TBjvKOUJTX4				
		Module II AgricultureResearch Methodology & Political GeogScale	https://youtu.be/oJzo8lRo2_Y				
		 Types of Toposheet & Indexing of Toposheet 					

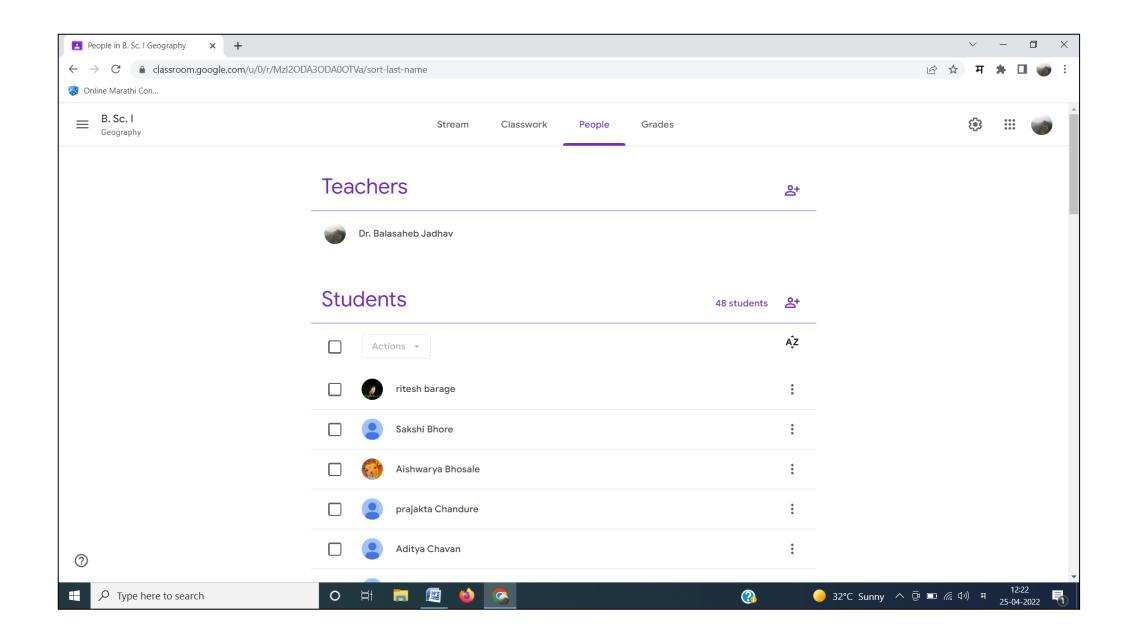
		Isobaric Pattern	https://youtu.be/foePcltrhmc
		IMD Map Interpretation	nttps://youtu.bc/1001 ctt/mite
		Introduction to GIS	
		Georeferensing Remarks Sensing	
		Remote Sensing	
		Module I Physical Geog	
		Module I Atmosphere Composition and	
		Structure	
2	_ ~ _	Module I Human Geog	
3	B. Sc. I	Module I Insolation	
		Module I Structure of the Atmosphere	
		Cycle of Erosion (River)	
		Work of Glacier	
		The Interior of the Earth	
		Biodiversity 4113 ASHTA	
		 Climate Change Bhivandi 	
		 Conservation of Resources Patan 	
		 Environmental Issues and Challenges SANGLI 	
		Soil Resource Hupari	
		 Conservation of Resources 	
		 Issues and Challenges of Power Resources in 	
		India	
		 Geographical Issues and Challenges in India 	
4	Other	KOTOLI WEBINAR	
4	Otner	 Levels of Human Development JUNNER 	
		 Development and Planning of Tourism Savalaj 	
		Ozone day Vita	
		Tourism Classification	
		Water Resource Conservation Warana	
		Modern Techniques in Geography Gargoti	
		• वेळ व अंतर दर्शक प्रमाण पट्टी	
		• साधी प्रमाण पट्टी	
		• 2.1 नकाशा प्रक्षेपण संकल्पना व व्याख्या	

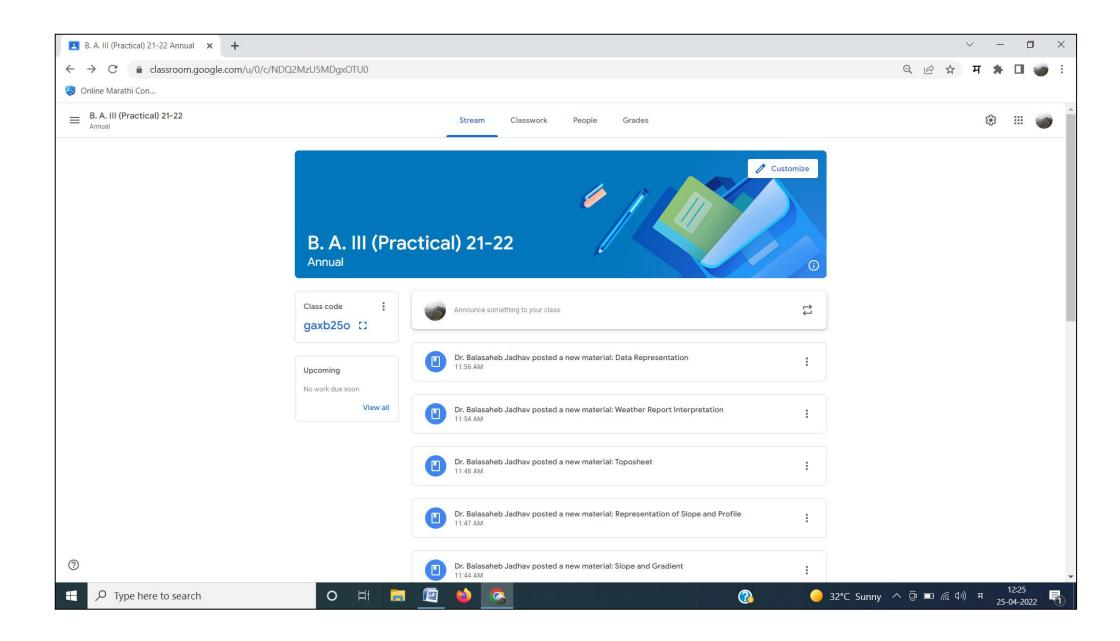
• 2.2नकाशा प्र	क्षेपणाचे प्रकार
• 2.3 खमध्य १	पुवीय गोमुखी प्रक्षेपण
• 2.4 एक प्रमा	ण अक्षवृत शंकू प्रक्षेपण
• 2.5 दंडगोल उ	प्रमक्षेत्र प्रक्षेपण
• 3.1.1 Types	<u> •</u>
• 3.1.2 Expres	<u>-</u>
_	entation of relief by counters mposed Profile
• 3.2.1 Superior	-
• ६.१ विभाजि	
• ६.२ छाया प	द्धतीचे नकाशे
• ६.३ टिंब पद्	धतीचे नकाशे
• ६.४ सममुल्य	। रेषा नकाशे
	ment of Map
	al Maps Part- I
• Topographic	al Maps Part- II

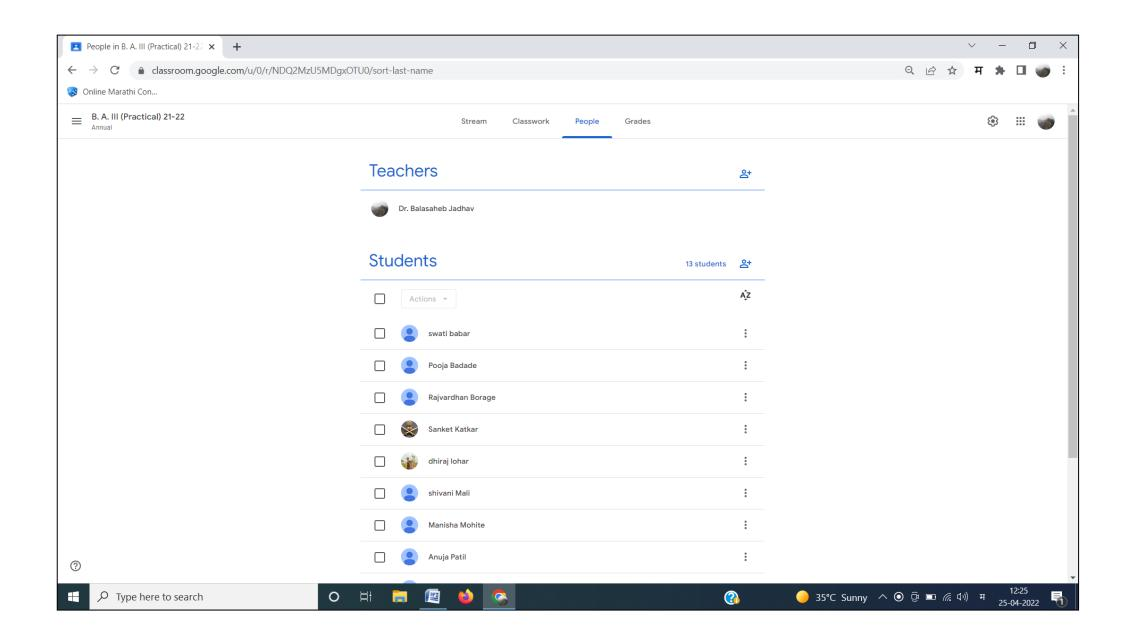
Along with I had used E-books, Google Earth Pro, Google Form, Google Meet, Microsoft Word, Microsoft Excel, OBS Studio, OpenShot, QGIS, AutoCad etc.







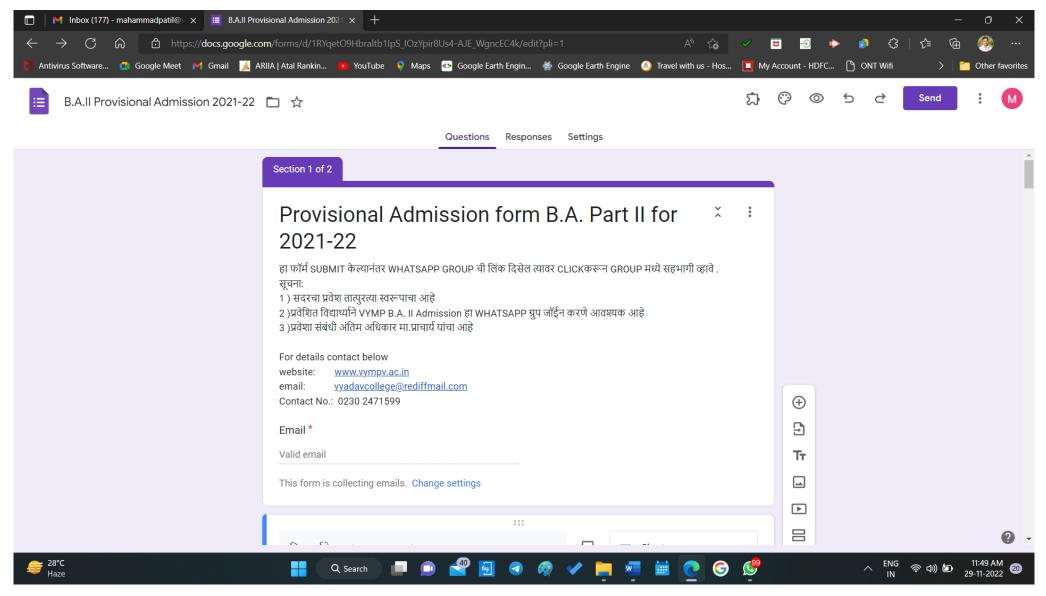




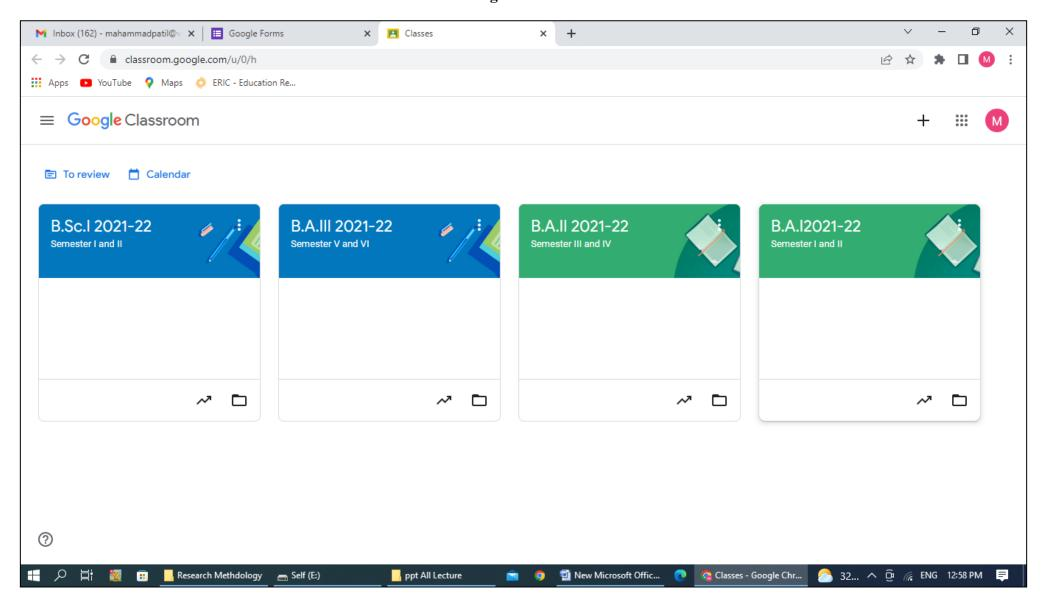
	Dr. M. A. Patil						
Sr. No.	Class	РРТ	Software/ Applications used (15)	Google Classroom (11)	Google Form (01)		
1	B. A. I	 Total: Introduction to Geography Physical Geography Human Geography 	i. OBSii. OpenShot Video Editoriii. Acrobat Readeriv. ilovepdf (Online)	https://classroom.google.com/c/OT M0NjE0ODE4MTJa?cjc=mxf4qu2 https://classroom.google.com/c/OT MxODM5MjQ2Mjla?cjc=rmbndzi	B.A. II Admisssion form: https://forms.gle/XPL19YHRf Y4G6jg58		
2	B. A. II	Resource GeographyAgricultural Geography	v. MS Office (Word, Excel, PowerPoint) vi. Google Earth	https://classroom.google.com/c/NzE 2MTQ5NTU3ODVa?cjc=vq3x7hk			
3	B. A. III	Evolution of Geographic ThoughtPolitical Geography	vii. Google Map (Online) viii. Webex ix. VLC Media Player x. WhatsApp (Online)	https://classroom.google.com/c/NDg yODY5NTIwODVa?cjc=uqexb5l			
4	B.Sc.I	 Scale Map Projection Cartographic Technique Remote Sensing 	xi. Google Classroom (Online) xii. Paint xiii. Telegram Desktop xiv. Zoom xv. Google Meet (Online)	https://classroom.google.com/c/NDg yOTA0NTkyNDNa?cjc=7fm2hpy https://classroom.google.com/c/Mjg wNzgyMDY2Mjda?cjc=4pt5l4x https://classroom.google.com/c/Mjg			
5	Other	 Water Conservation Ozone Depletion Earthquake Volcano Population Theories Environment Protection 		wNzkxMDc2Nzla?cjc=wsieqpz https://classroom.google.com/c/ND E3NzQ2Mjc0Njgx?cjc=kjdvshv https://classroom.google.com/c/ND E3NzQvODQ2Njg2?cjc=l4cqeat https://classroom.google.com/c/ND E3NzQ0MTI1Mjg4?cjc=63jk5bt https://classroom.google.com/c/ND E3NzQ0MDUvMDIz?cjc=24oenn4			

Google Forms

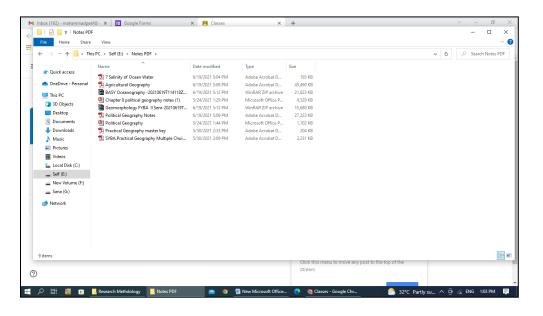
(Admission form for B.A. II)

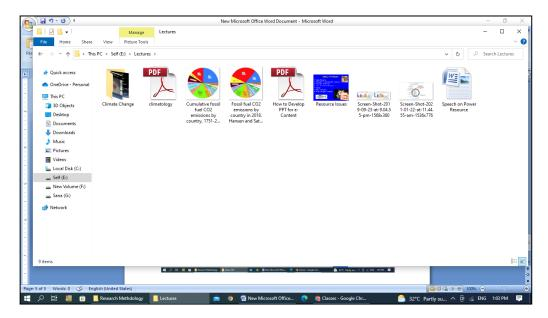


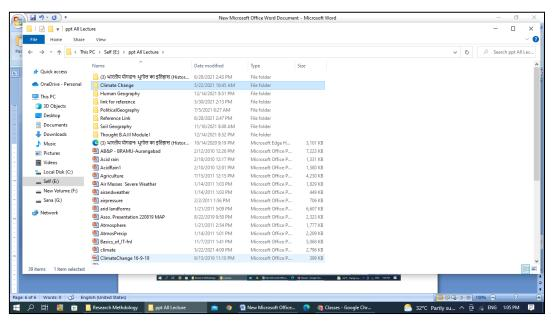
Google Classroom

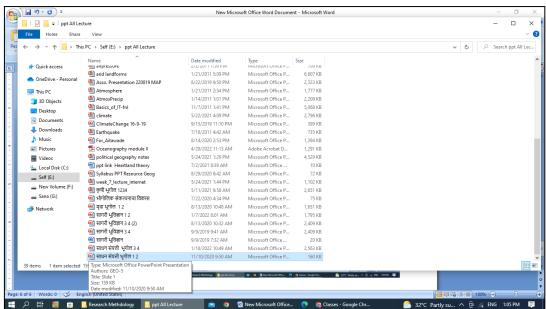


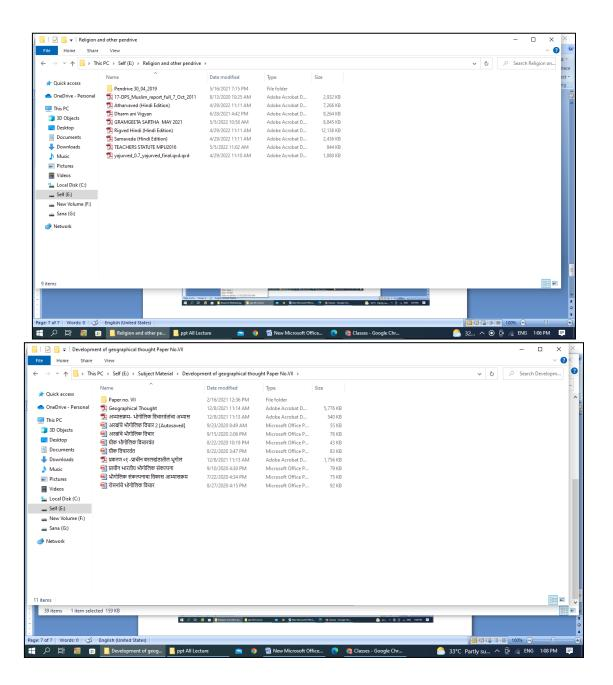
E-Books and PPT

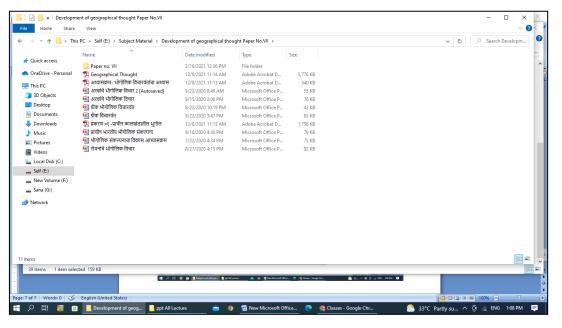


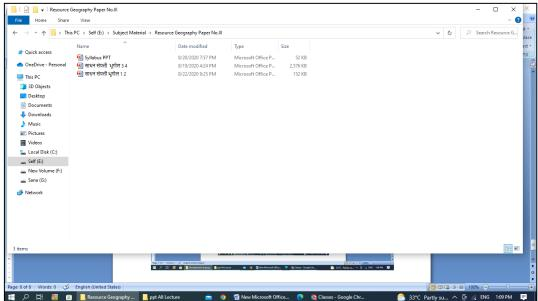


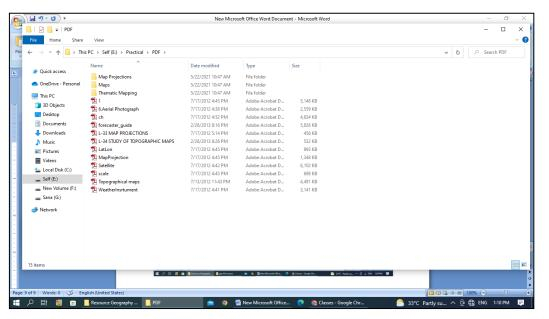


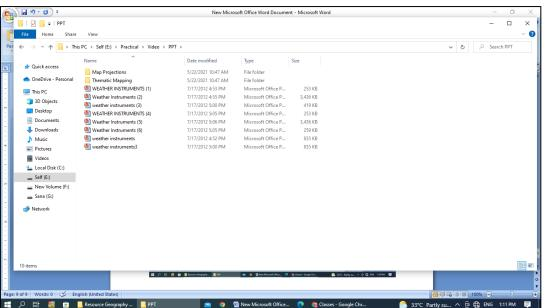


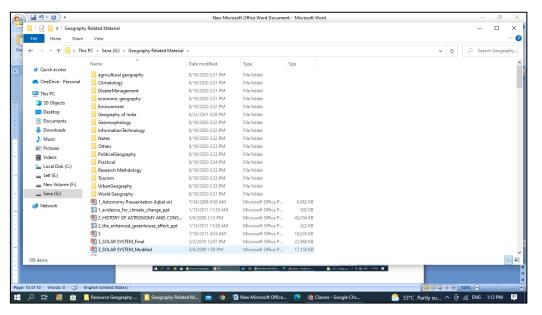


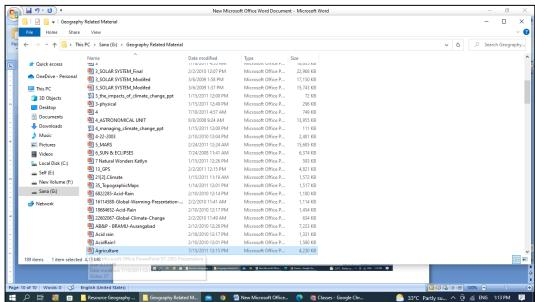


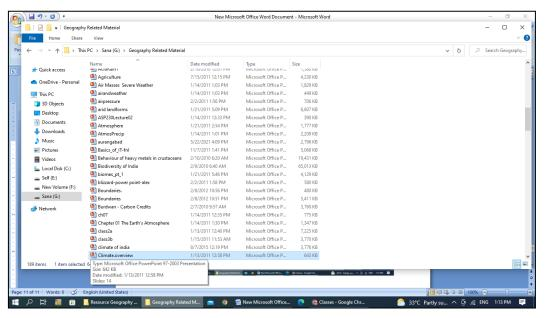


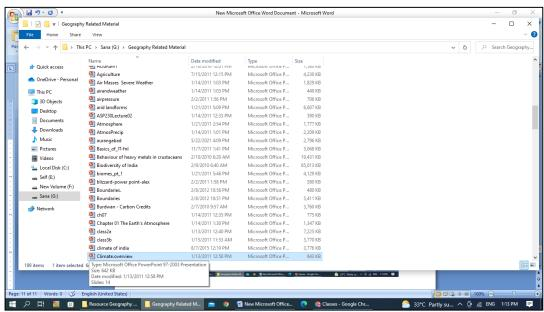


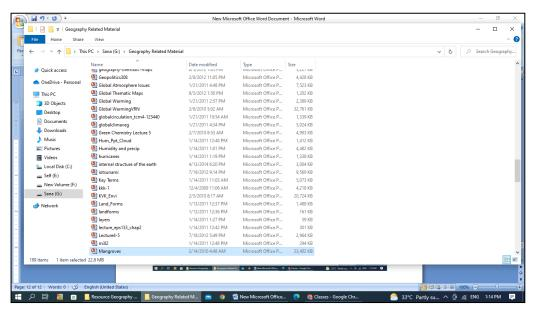


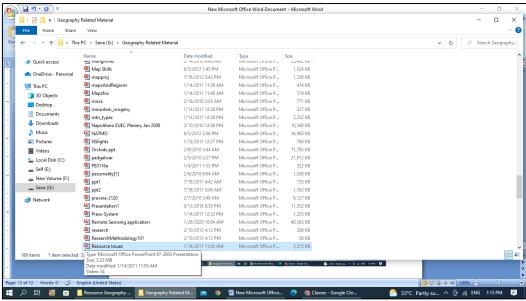


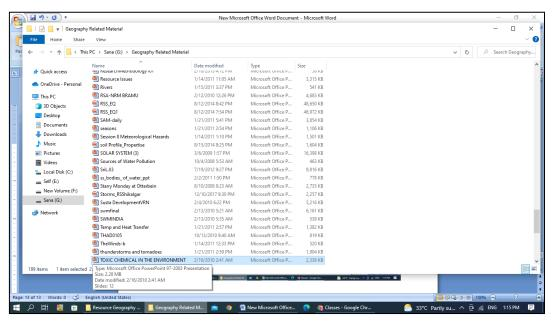


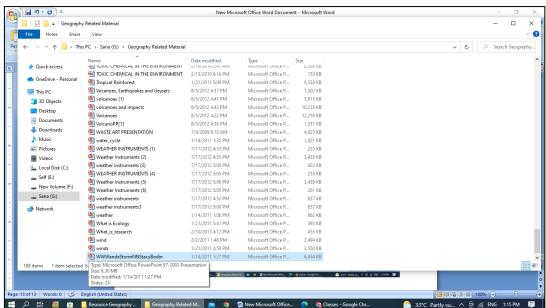








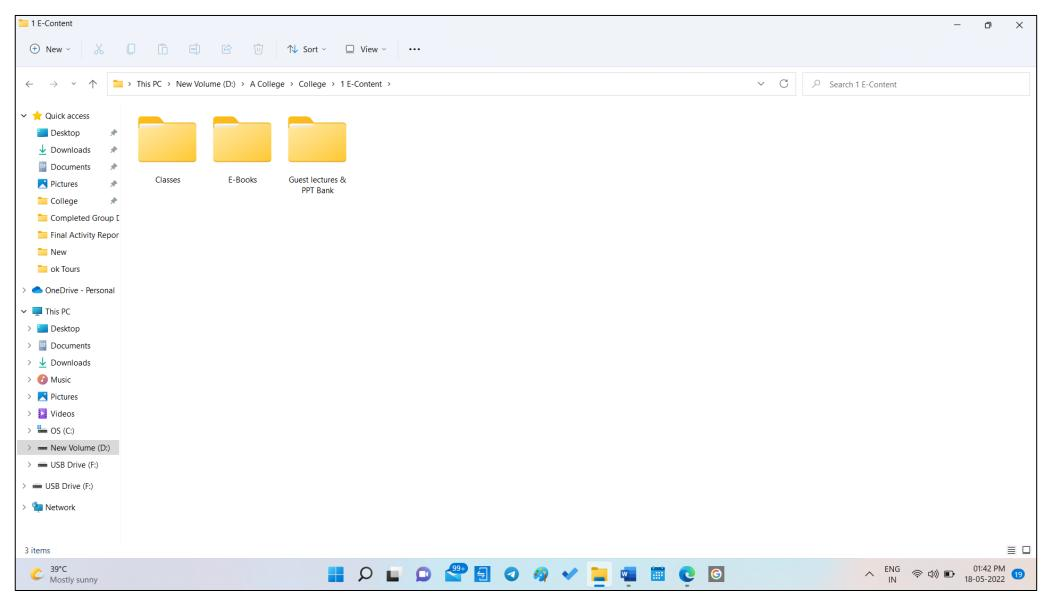


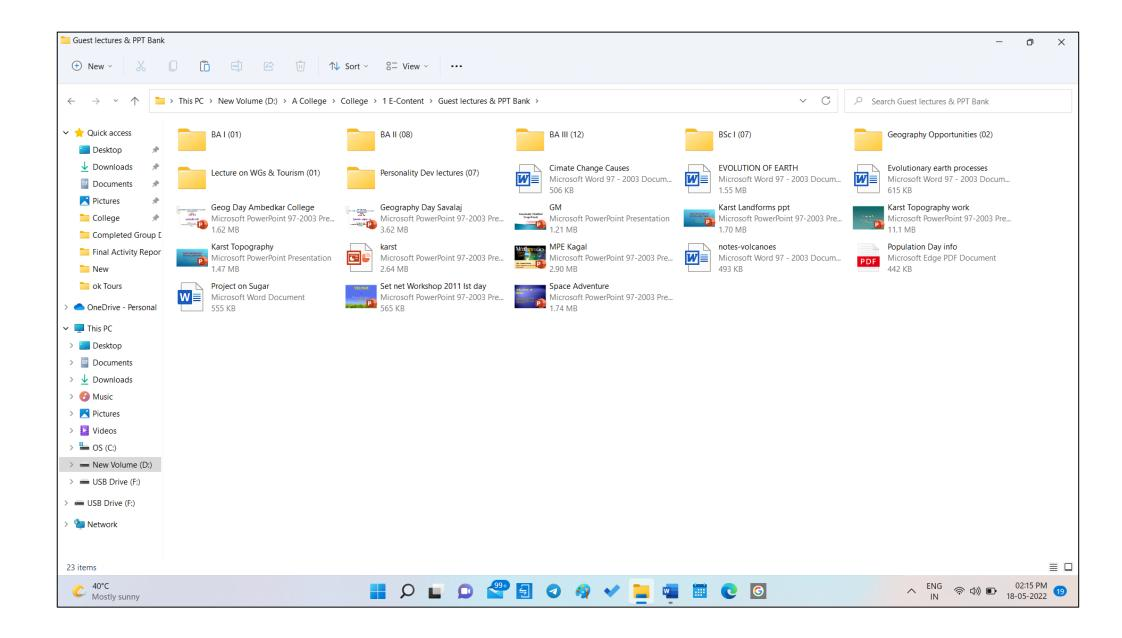


			Dr. D. J. Bhan	dare	
Sr. No.	Class	PPT	YouTube	Google Classroom	Google Form
1	B. A. I	Total: 50Introduction to Geography and Career in Geography	Total Videos on YouTube: 53 Channels: 02 Channel Name: 1) Geographical Studies -	Total: 04 B.A. I: https://classroom.google.com/c	Total: 02 World Ozone Day Quiz: https://forms.gle/6HyhEdhjCGk7
2	B. A. II	 Races in the World Soil Types Tourism Importance Tourism Opportunities Syllabus Tribal groups in the world 	Videos: https://youtu.be/ixidSh0cFQg https://youtu.be/1M-Mx1EQ96I https://youtu.be/WStqZcbC2iw	/NDI5NDY0NzA1MTUz?cjc=s cuwblv B.A. II: https://classroom.google.com/c /NDM4MDcxNTg0NTU5?cjc= tdjvdzk B.A. III: https://classroom.google.com/c /NDMyMDOyNzExNig4?gig=	e9Pt8 Webinar Feedback link: https://forms.gle/cubxvNcYMWsZ js3p6
3	B. A. III	 Acid Rain (02) Competition analysis Deforestation Gender and Women health Global warming control Greenhouse gases Hazards and Disasters Ozone Tsunami Other Practical concepts PPT designed by Shivaji University, Kolhapur (10) 	Channel Name: 2) Shri Vijaysinha Yadav College Peth Vadgaon - YouTube Total videos with live of programmes: 50	/NDMwMDQyNzExNjc4?cjc= hmjf4v5 B.Sc. I: https://classroom.google.com/c /NDI5NDYyNzE3Nzc5?cjc=cr bjppc	

	1	
		 Continental Drift
		 Glacial landforms
		Glacial Erosion
4	B.Sc.I	 Heat budget of the
-	D.SC.1	earth
		intrusive topography
		• Landforms
		• Guest lecture of
		Opportunities
		 Tourism opportunities
		Western Ghats and
		tourism
		• Attitude
		• Effective
		communication
		 how to improve
		communication skill
		• improve your
		communication skills
		Life skill development
_		- 10 1111
5	Other	
		Stress Management
		 Unity of Diversity
		 Gepgraphy Day
		 Karst topography
		Karst landfroms
		• Karst
		MPE Kagal
		_
		Notes volcanoes
		 Population Day info
		 SET NET Workshop
		Project on Sugar
		Space Adventure
1		r

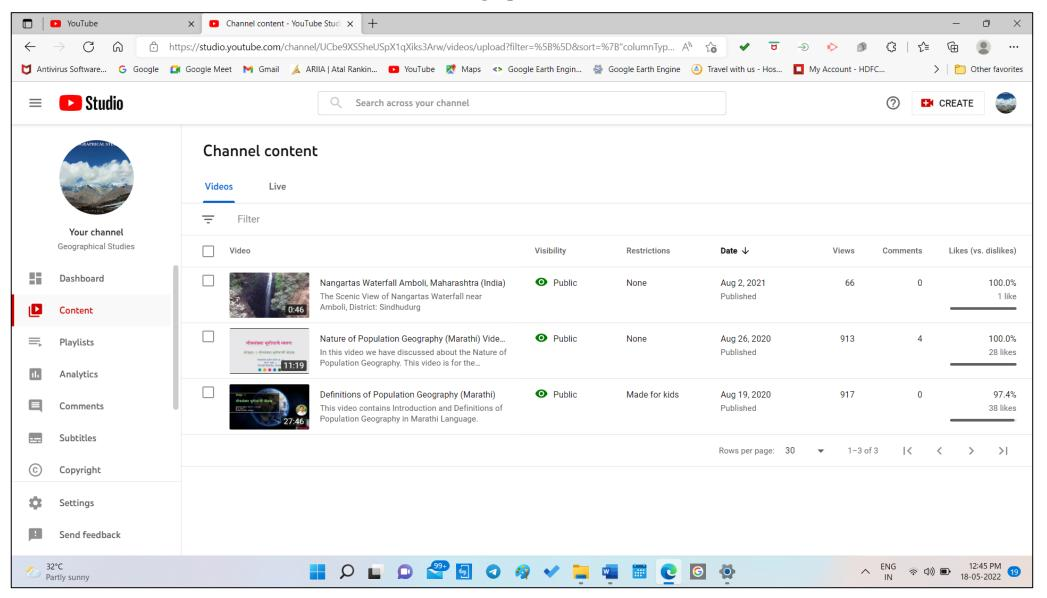
PPT Bank: Total: 50



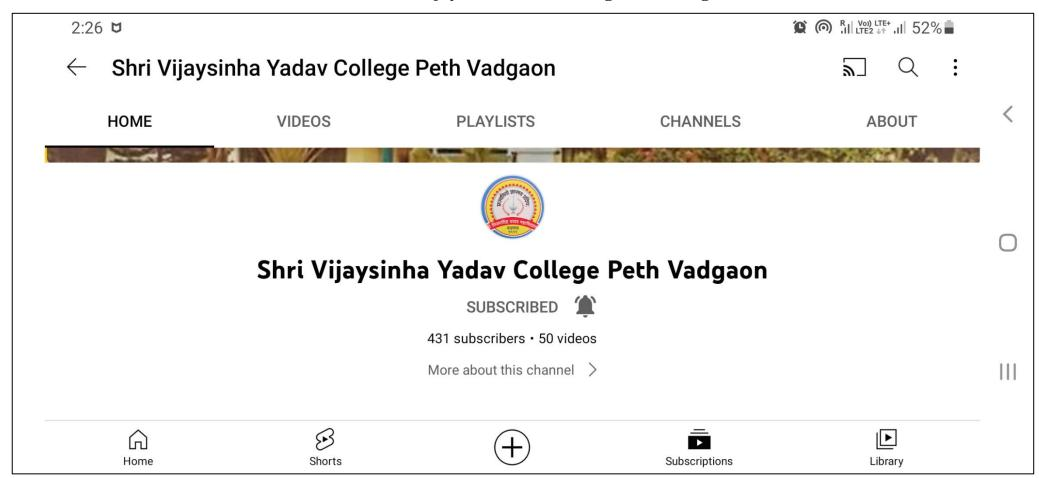


YouTube videos: Total: 53

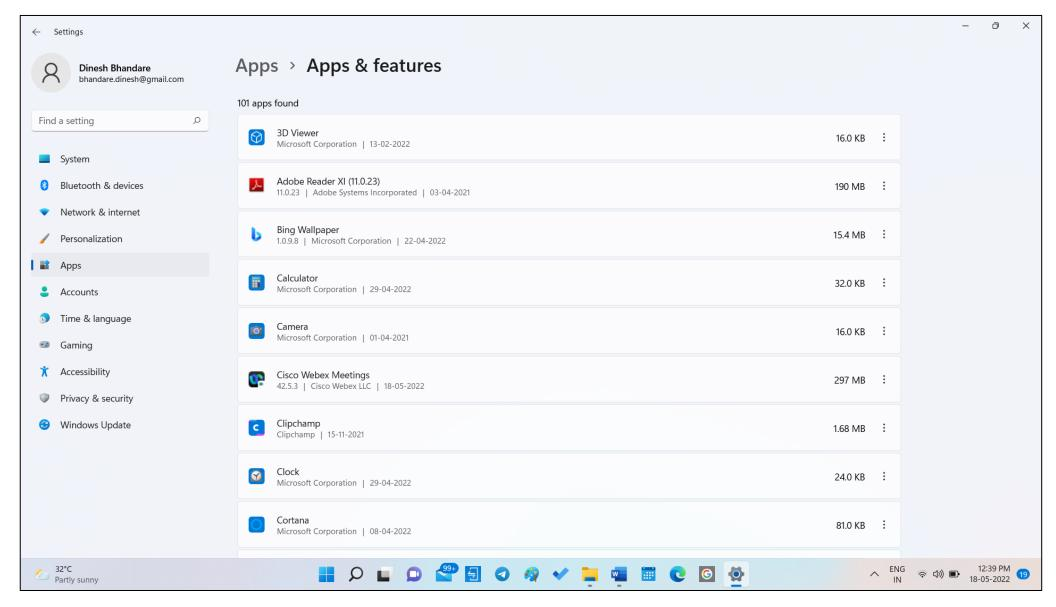
Youtube Channel: Geographical World Total videos: 03



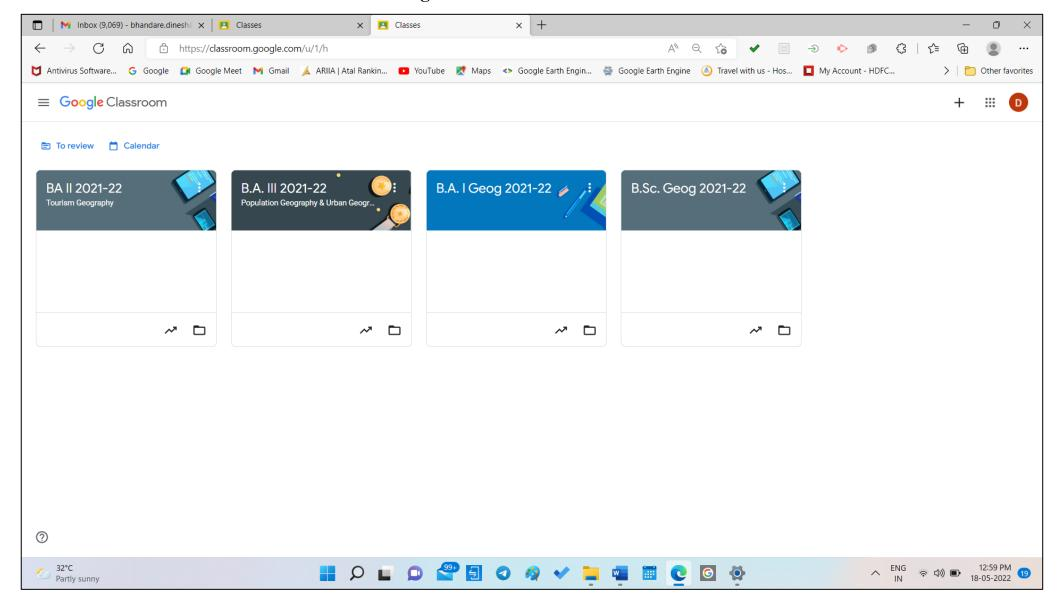
YouTube Channel: Shri Vijaysinha Yadav College Peth Vadgaon: 50 videos



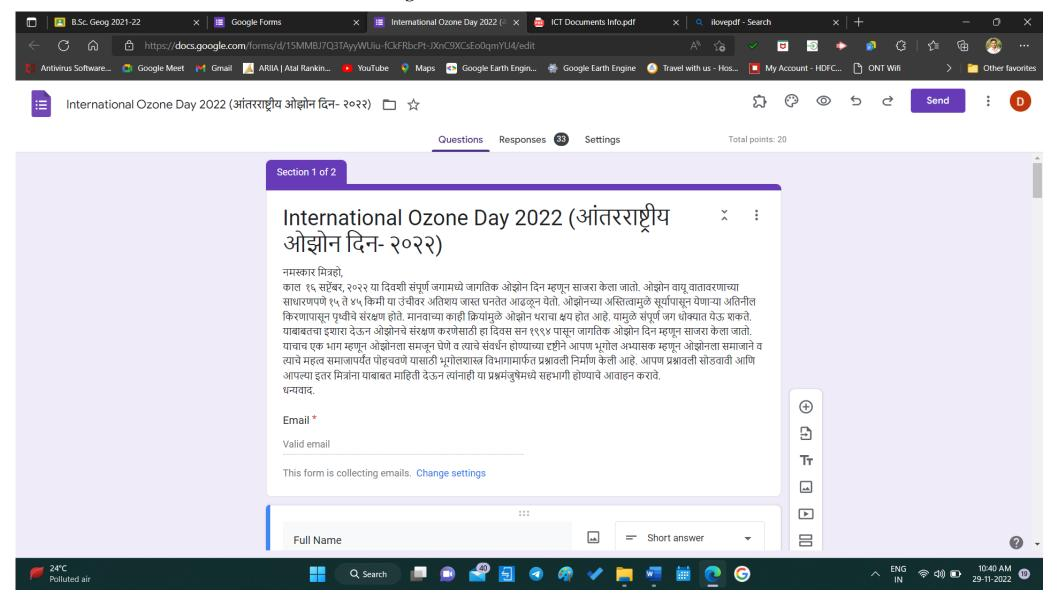
Softwares: Total: 16

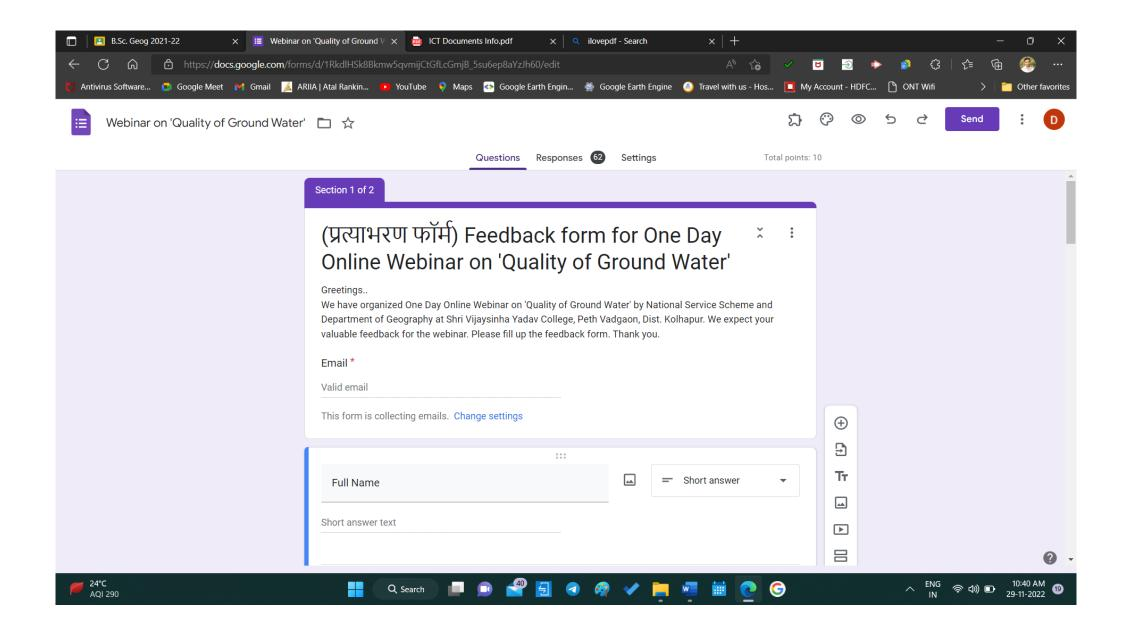


Google Classroom: Total Classes 04



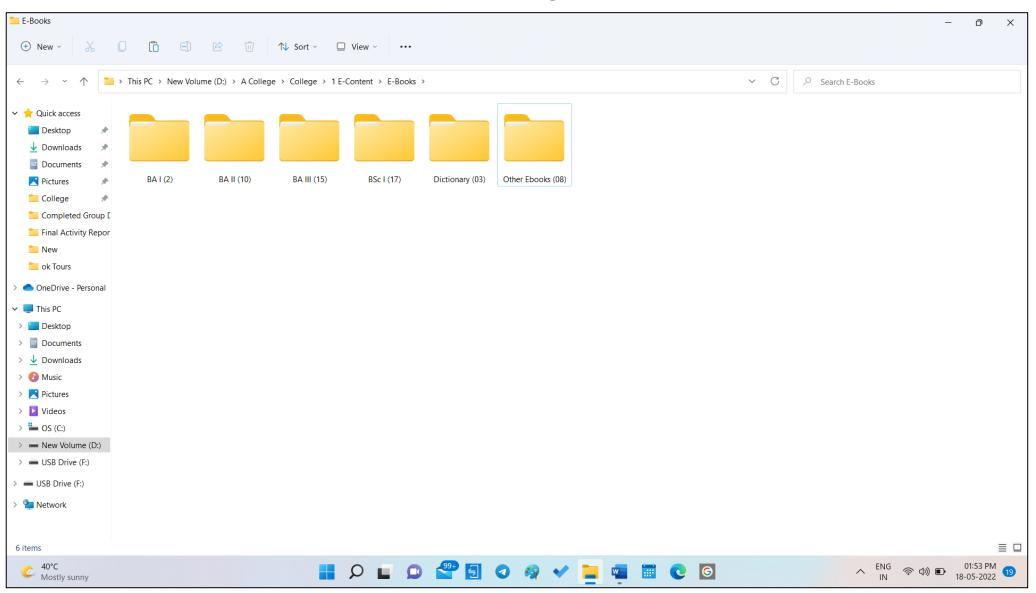
Google Form: Total Forms created: 02



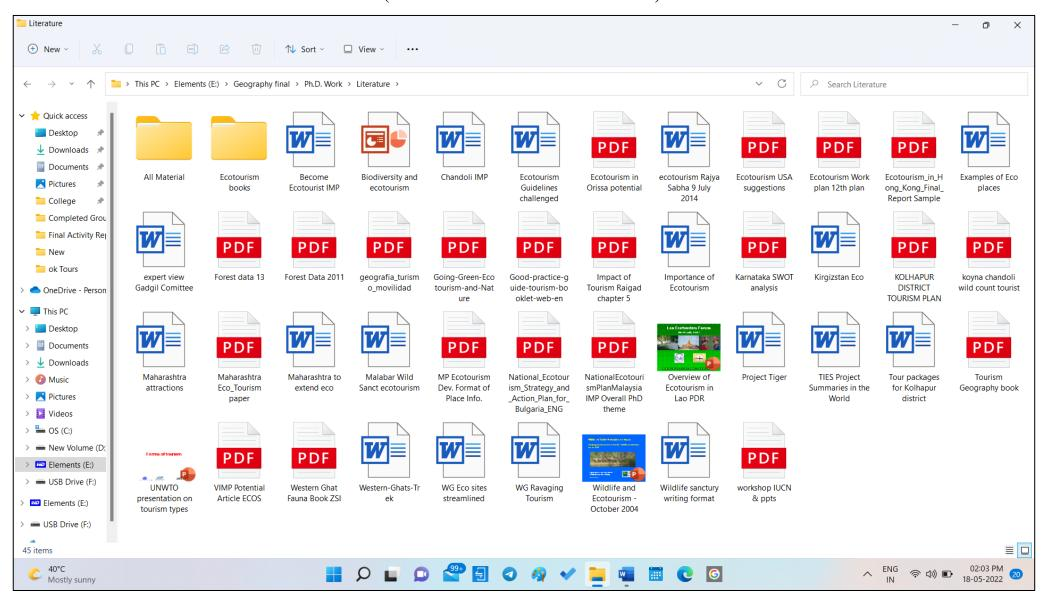


E-Books: Total: 120

(Internal Storage: 55)

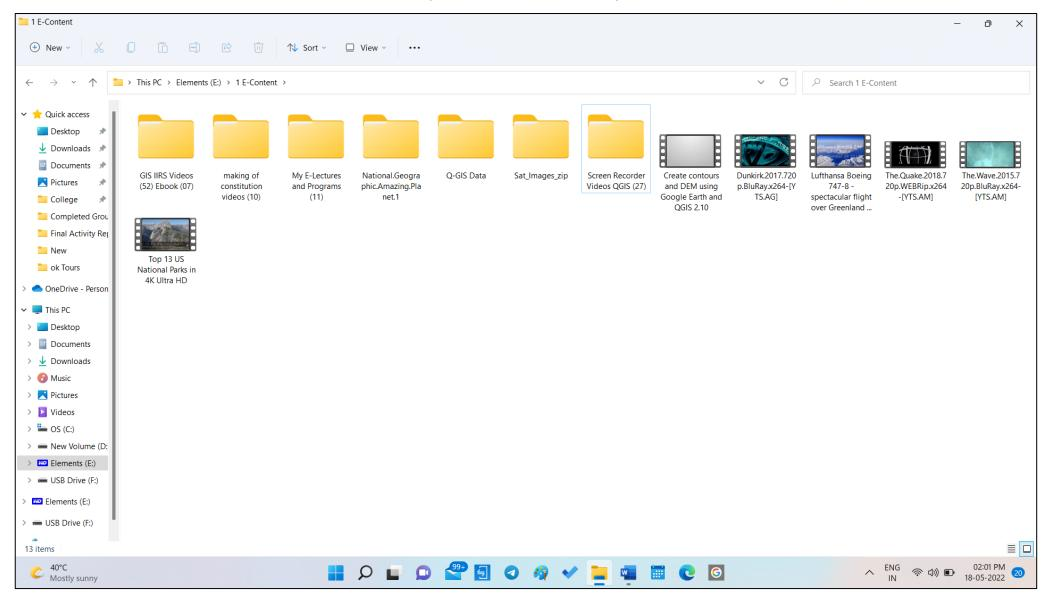


(E-Books: External Hard Disk: 65)



Video lectures and videos: Total: 102

(External Hard disk: 62)



Shri Shahu Shikshan Prasarak Seva Mandal's

Shri Vijaysinha Yadav College, Peth Vadgaon Department of Chemistry

2.3.2 Report on use of ICT

Mrs. Renuka Anil Pawar

The ICT (Information and Communication Technology) is the modern method of learning by students in the education system. It is used worldwide by students and teachers for understanding every aspect of education nowadays. ICT includes computers, the internet, and electronic delivery systems. I conduct the lectures by using Powerpoint Presentations on LCD projectors so that students can understand more clearly by watching the actual images and photographs of any concerned topic. Usually, I Show Videos of topics, practical procedures, and several concepts to make students understand these aspects related to any theory or practical. The videos, notes sent on WhatsApp groups. The links to my Whatsapp groups are as follows.

Sr. No.	Class	Link to Whatsapp group	
1	B. Sc. I	https://chat.whatsapp.com/BEjKjqI90zI7N5PRCkMmM0	
2	B. Sc. II	https://chat.whatsapp.com/DdCVxg8TDYVFwAvSvNhyQn	
3	B. Sc. III	https://chat.whatsapp.com/E59TCjjyNhD5b1VToLyPTC	

The messages for lectures, notes, notices, etc. were sent on these WhatsApp groups. This was only possible because of ICT. For online practicals, videos were shared or links to the videos on YouTube were given. Notes of the taught topic were sent on Google Classroom. For the evaluation, tests were conducted by using Google forms.

Sr.	Class	Link to Google Classroom
No.		
1	B. Sc. I	https://classroom.google.com/u/0/c/NDQ1NDQwNjg2NDMy
2	B. Sc. II	https://classroom.google.com/u/0/c/NDQ1NDQyMDQ1MDI5
3	B. Sc. III	https://classroom.google.com/u/0/c/NDM2OTAxMzYxNDkz

Dr. Chandrakant Balu Mane

For a better understanding of the chemistry concepts, I conduct the lectures by using PowerPoint Presentations on an LCD projector. Frequently, I Show Videos of subject topics, practical demos (procedures), and various concepts related to theory and practicals. The PowerPoint presentations were shared on the Zoom and Google Meet platforms. For online practicals, videos were shared or links to the videos on YouTube were made available for students. Notes of the taught topic were sent on Google Classroom. For the evaluation, Assignments were assigned on Google meet. And quizzes were conducted using Google forms.

During the lockdown period, offline classes were prohibited, in this pandemic, online lectures were conducted through Zoom and Google Meet platforms to complete the syllabus. The link for online lectures I sent on departmental WhatsApp groups.

		1 11 6 1
Sr.	Class	Links to Google Classroom
No.		
1	B. Sc. I	https://classroom.google.com/c/NDM2Mjc5NDQ4Njc0?cjc=wxz3gna
2	B. Sc. II	https://classroom.google.com/c/NDQxMzY4NTI4ODcz?cjc=pd6fcyk
3	B.Sc. III	https://classroom.google.com/c/NDQxMzc2OTkxMjY3?cjc=dc7nxqz

Sr. No.	Class	Link to Whats app group	
1	B. Sc. I	https://chat.whatsapp.com/BEjKjqI90zI7N5PRCkMmM0	
2	B. Sc. II	https://chat.whatsapp.com/DdCVxg8TDYVFwAvSvNhyQn	
3	B. Sc. III	https://chat.whatsapp.com/E59TCjjyNhD5b1VToLyPTC	

Sr.	Class	Link to You tube Chanel
No.		
01	B. Sc. I, II &	https://youtube.com/channel/UClpyap63oOXT8Fcu5xIDdqQ
	III	

Notice

Date: 18 05 2022

Here by all the students of B: 5cm (class) are informed that a Indegenic Chemister (Subject) class, on Wenesday (day), 18 15/22 (date) at 3:30 (time according to time table) will be conducted on Power Point Presentation/video conferencing / ------ (ICT Type).

Name of Faculty conducting lecture: Mrs. Renuka A. Pawas

Topic of lecture: Bio - Inorganic Chemistry.

Signatures of student representatives:

Sr. No.	Name of Students	Signature
1	Mulik Anuja Bhikaji	Aw.
2	Shinde Gayatri Dilip	Phi
3	Mulik Anuja Bhikaji Shinde Gayatri Dilip Sadalkar Sanjeevani Sanjay	SSadallace
4	Patil Neha Mohan	Wet B.
5	Shinde Peatiksha Jeensmen	diste.
6	Pawar-Hujare Rushikes Numder	-RA-
7	Nikam swapnil prakosh	(5.0 riker)
8	patil Shubham Eglanon	Poul
9	Gavad Prathamesh Anil	Real.
10	Suryavanshi surai prabap	Blong.

Faculty

Mrs. R.A. Paroax

Fleat Sparment of Chemistry Sparment of Chemistry

Attendance

Name of the Teacher: Mrs. R. A. Pawar

Date: 18/05/2022

Time: 3.00 - 4.00pm

Topic/units covered: Bio-inorganic Chemistry - Introduction,

Me Role of Elements in Biological process

Sr. NO.	Name of the Student	Signature	Sr.	Name of the Student Signature
1	Mulik Anuja Bhikaji	ADR:	21	lehot Dashwall Synthal! Buch
2	Shinde Gayatri Dilip	Athi	22	Patil sawanth show! Span
3	Sadalkar Sanjeevan i Sanjay	Solable	23	Kalekar Barau Deguk P.B.
4	Patil Neha Mohan	Mater	24	Shinde Akash Ashok Sund
5	Shinde Peatiksha Jeeur	in Thoche	25	Make prothomesh pres.
6	Patil Shubhangishive		26	EDeke Adiryon Alto
7	Patil Sonal Mohan	Epatil	27	3 chan Aniket As
8	Shinge Gayatri Bhimrao	Singe	28	knada Tejas Um
9	Madhale Apjali Ashok	Madhale	29	photoe Rohit Exp.
10	kamble psiyanka Raju	Pekamble	30	partitori Atti
11	Kamble Sardhya Sanjay		31	Kamble sidhanth Touch
12	Patil Trupti Manik		32	khot Pratik Pichat
13		Mowck.	33	Patil Chaitanya atatil
14	Patilit Shubham Ggana	1 Spatt -	34	Parole Rushikesh B. RAD
15	Nikam swapnil psakasi	6. Bonies	35	Bamane om Borrone
16	Gravad Prothamesh Anil	The same of the sa	36	Hankase Ashutosh Athan
17	Suryavanshi Sura Prato	1	37	Patil satyjeet The
18	Pawar Rushikes h Noemda	BP -	38	patil Digrijay Feelij
19	Chavan Seroj Shivaji	Surge	39	Kashid Tyshor Koushnut tushashik
20	Kumble Vikus sunil	Lomble	40	Chartage Anikat Sanjay Durage
			41	Jagodannavas Shravan Sygus
	\			

HOD
Head

Spartment of Chemistry
Stol. Maysinia Yaday College

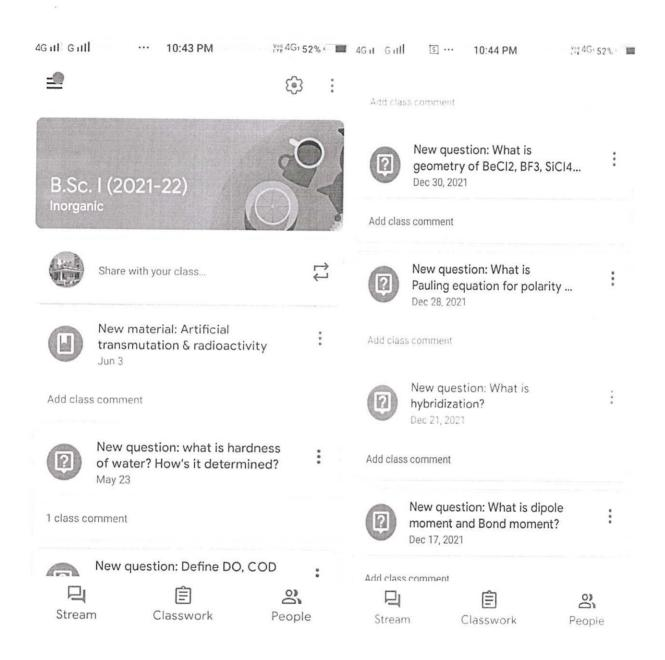
i oth Vodgena Dist Kolhapur.

Principal
Principal
Shri. Vijaysinha Yadav College
Peth Vadgaon, Dist. Kolhapur.

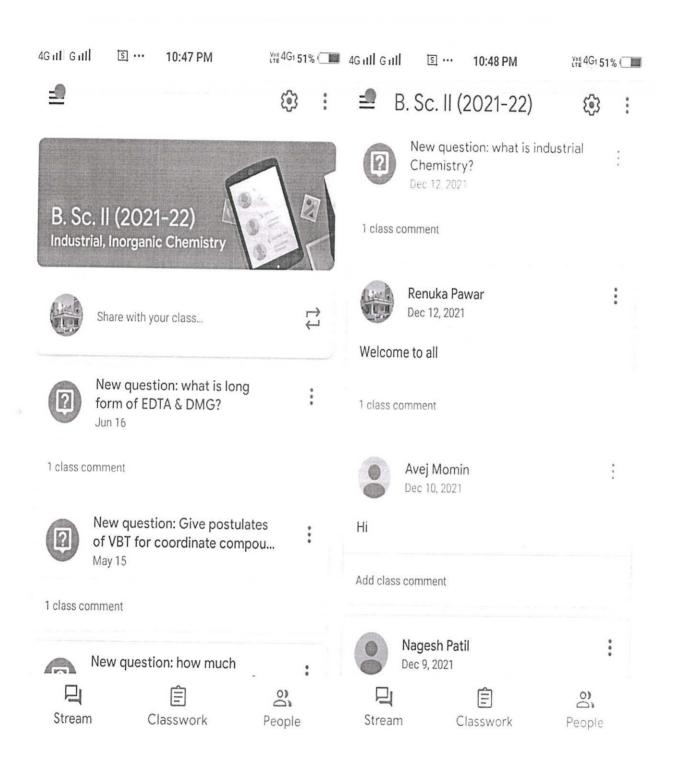
Department of Chemistry Use of ICT-21-22

Mrs. R. A. Pawar

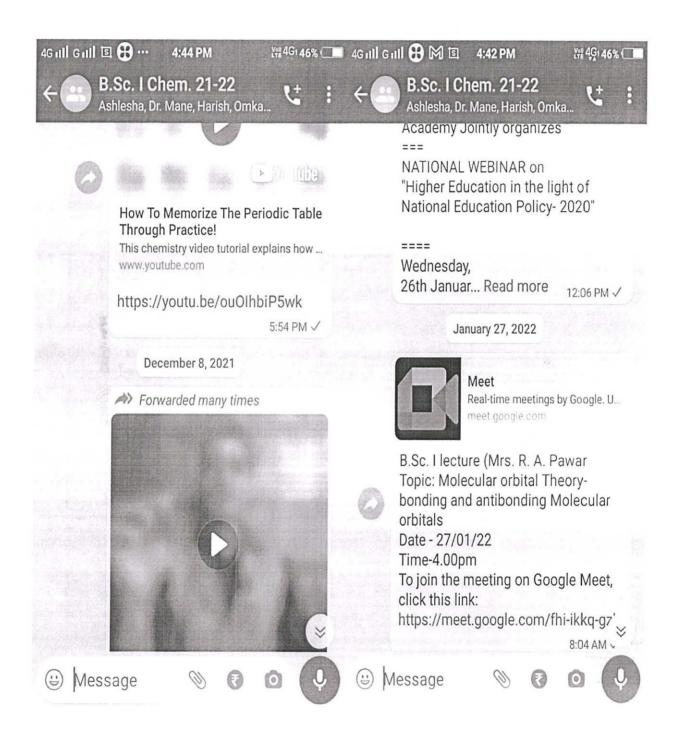
Google Classroom for B. Sc. I



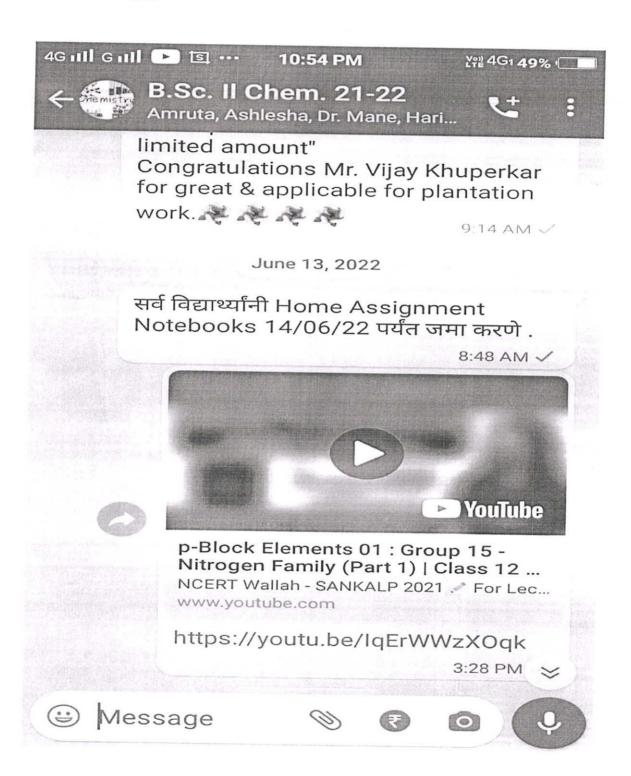
Mrs. R. A. Pawar Google Classroom for B. Sc. II- 21-22



Mrs. R. A. Pawar Whatsapp for B. Sc. I- 21-22




Mrs. R. A. Pawar Whatsapp for B. Sc. II- 21-22



Shri Vijaysinha Yadav College, Peth Vadgaon Department of Chemistry Use of ICT

Google Classroom Class:





You tube Chanel

10:56

Ven ... 1 -461 88

Chandrakant M...

10:56

₩a 19 88

Q

OME

VIDEOS

PLAYLISTS

CHANNELS

HOME

VIDEOS

PLAYLISTS

CHANNEL

NMR

Spectroscopy-Chemical Shift

80 views · 8 months ago



Chandrakant Mane


188 subscribers • 32 videos

More about this channel >

MANAGE VIDEOS







NMR Instrument

52 views · 8 months ago



November 2, 2021 :

37 views · 10 months a...







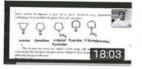
 \bigcirc

Uploads




Manufacture of Sulphuric acid by Contact Process- ...

131 views - 1 year ago



Amines and Diazonium Salts: Introduction

105 views · 1 year ago



Thermochemistry- : Introduction

103 views · 1 year ago



 Θ

Shorts

=

Home



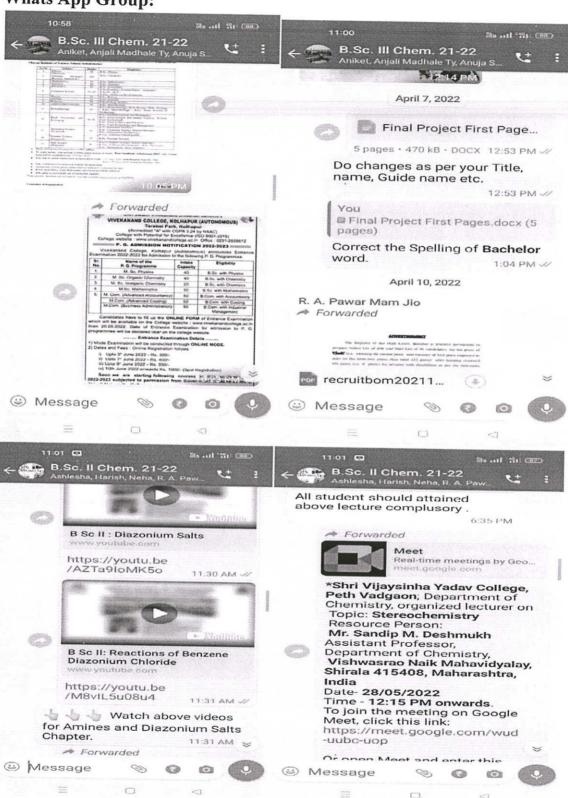
0

Subscriptions


-Library

:

Whats App Group:



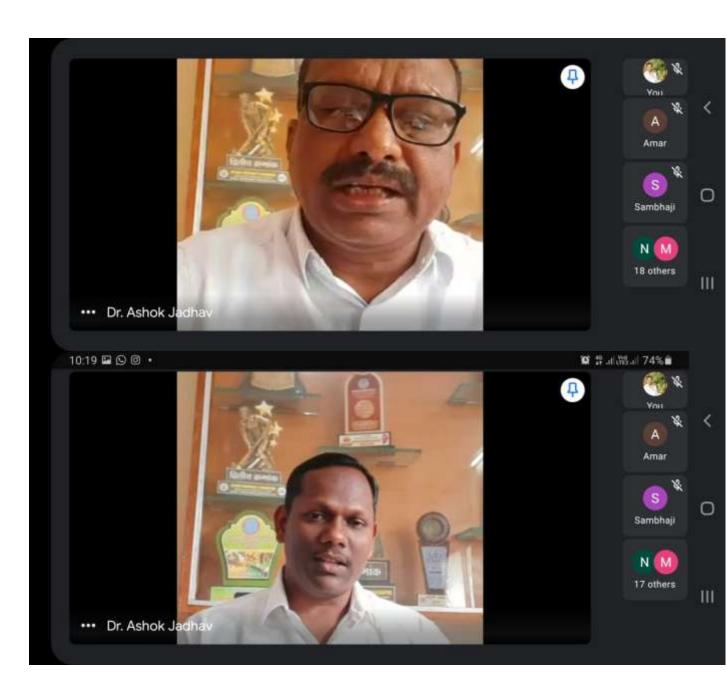
Online Lecture on Google Meet:



Shri.Vijaysinha Yadav College, Peth Vadgaon Department of Marathi

Whatsapp and Google ClassroomOnline QuizLink

Sr.No	Event	Link
4	B.A.I Whatsapp	https://chat.whatsapp.com/JiKPdec44B91zL9vo5D0Jj
5	B.A.IIWhatsapp	https://chat.whatsapp.com/CXPoeNIF9XT6XOeofFeWEE
6	B.A.IIIWhatsapp	https://chat.whatsapp.com/D9q21P2hkMT7ZFK1qINHxK
7	YouTube Link	https://youtu.be/hrfsEBsmYZw 4
8	National	https://youtu.be/hrfsEBsmYZw 4
	Webinar	

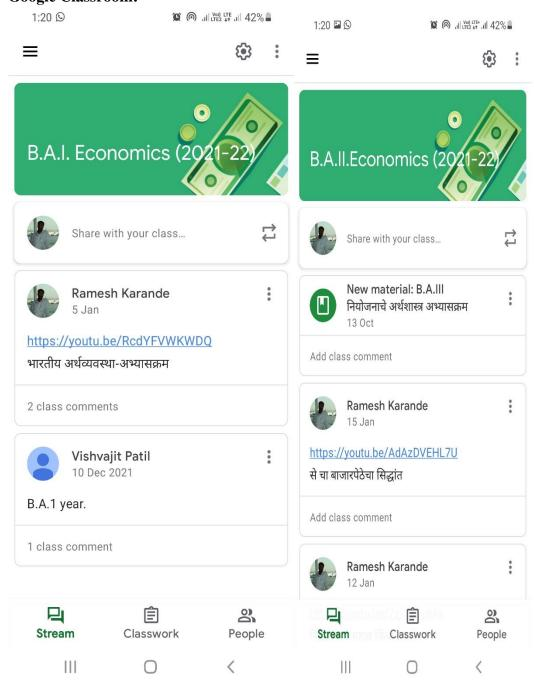


Shri.Vijaysinha Yadav College, Peth Vadgaon Department of Economics

2.3.2: Teacher Use ICT enabled tools:

Dr.Ramesh Hanmant Karande

1. Google Classroom:















Share with your class...





Ramesh Karande 12 Jan

.

https://youtu.be/dpot19mfvz4

डेव्हिड रिकार्डो यांचे आर्थिक विचार

Add class comment



Ramesh Karande 11 Jan 0

https://youtu.be/m3qSfUBnUds

स्मिथ यांचे आर्थिक विचार

Add class comment



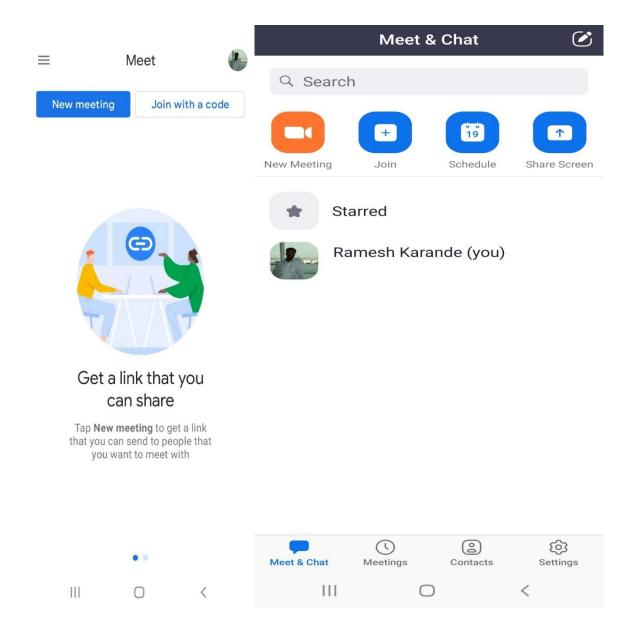


Ш



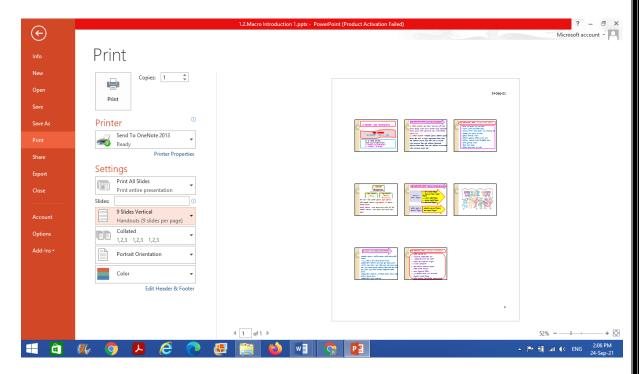
<

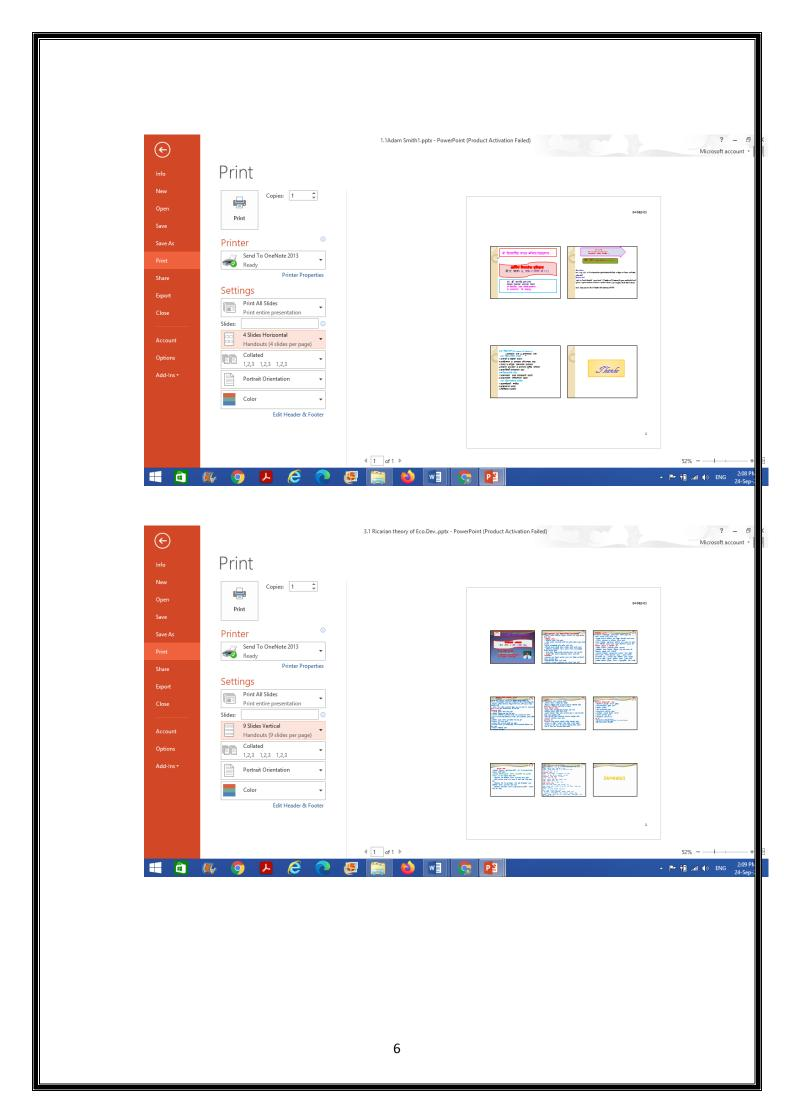
2. Online Teaching Tools:

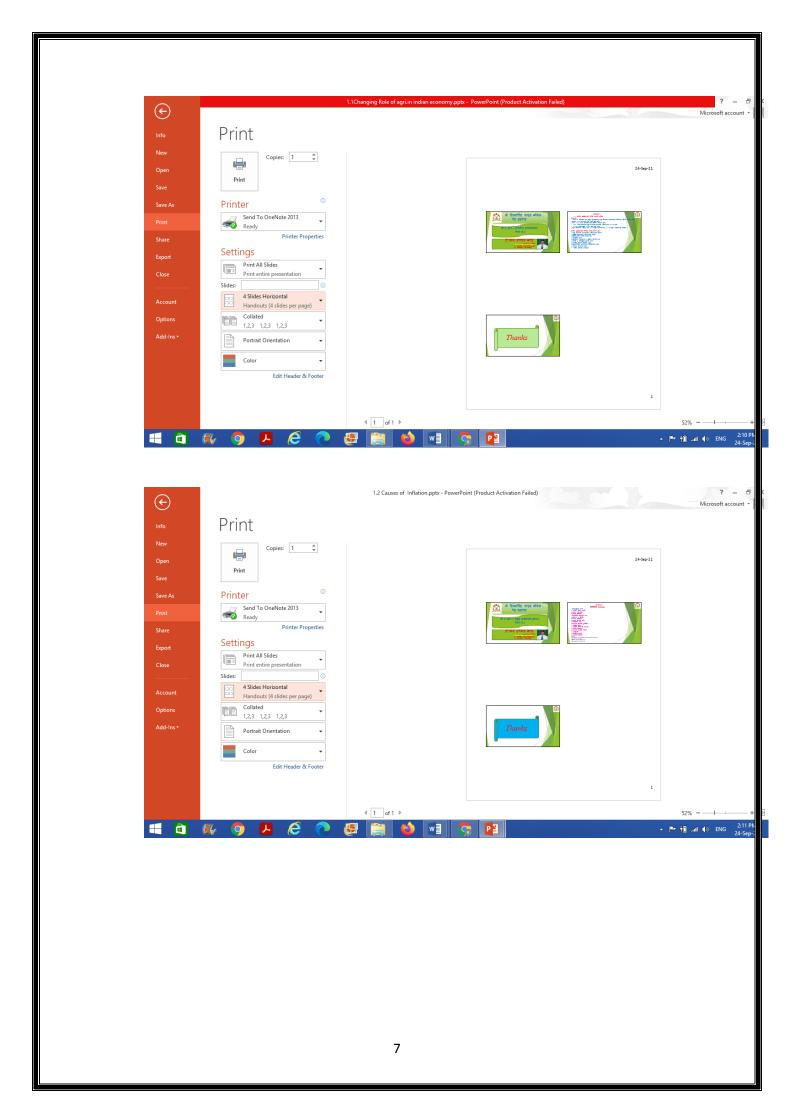


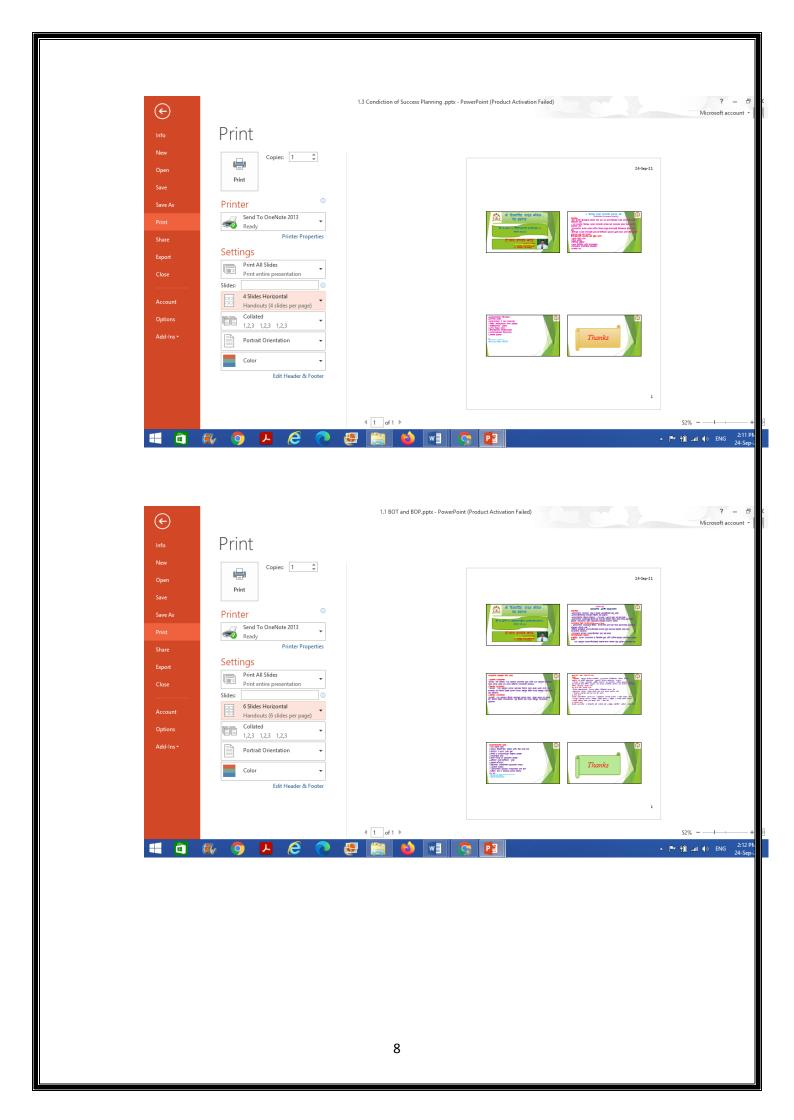
3) Use of Power Point Presentation (PPT) for Online Teaching:



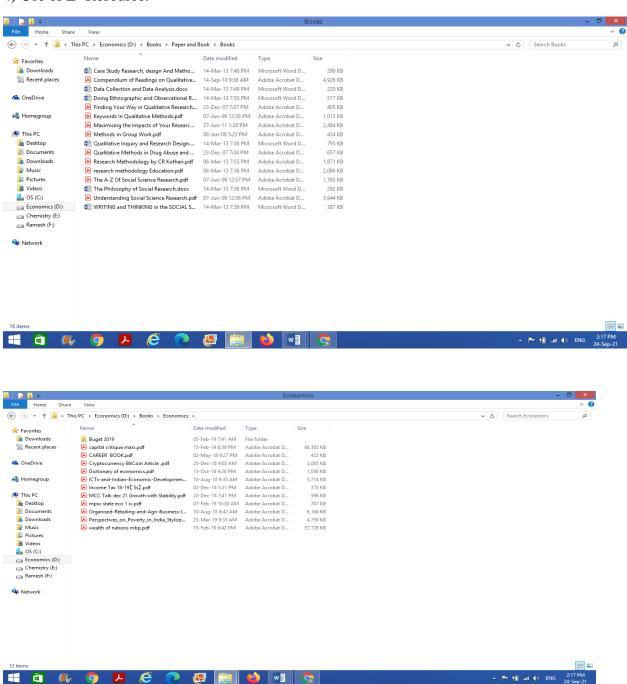








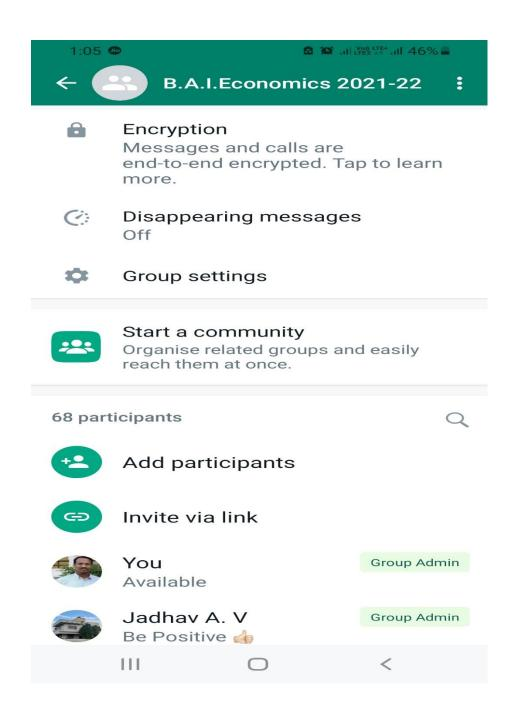
4) Use of E- Resource:

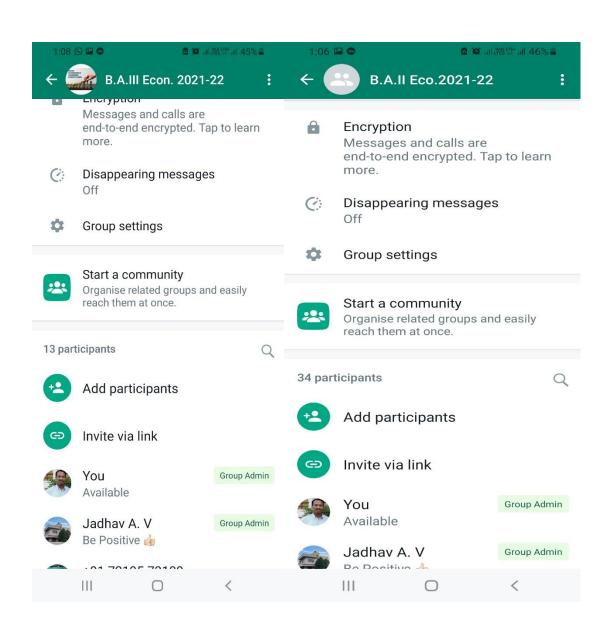


5) Use of Whats app Group:

Dr.R.H.Karande:

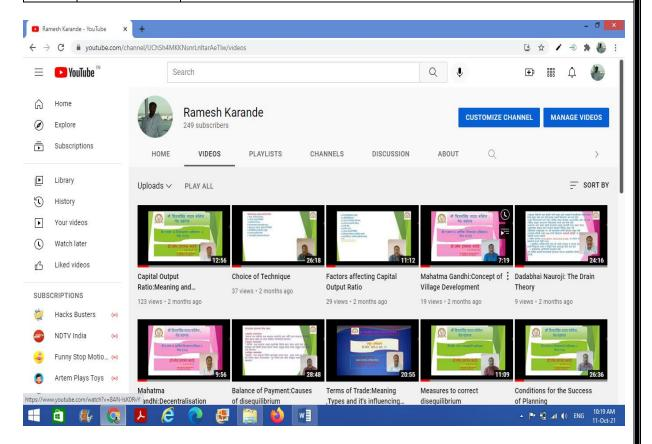
Sr.No	Class	Whats app link	
1.	B.A.I.	https://chat.whatsapp.com/K19rTneaK3aGSFzLBeHgjG	
2.	B.A.II	https://chat.whatsapp.com/CUOnHT0snWc7zSA3Pqwjo3	
3.	B.A.III	https://chat.whatsapp.com/KKRgnNeVd3E6RHPpICrMil	
	211 11111		





6. Use of You Tube app Channel:

Sr.No.	You Tube Channel Name	Channel Link
1.	Ramesh Karande	https://www.youtube.com/channel/UChSh4MKKNsnrLnltarAeTIw





Shri. Vijaysinha Yadav College, Peth Vadgaon

DEPARTMENT OF POLITICAL SCIENCE

Report of Use of ICT

2021-22

Information technology is a back bone of today's world. So education field also cannot away from this. The process of learning has been changing time to time. Now these days ICT is playing more important role in contemporary learning system. The most of the teaching and learning process is completing through ICT. The department of Political Science has been giving importance to the ICT in the learning process.

Objectives of the Activity:

- To understand Traditional and Modern concepts easily and properly.
- To update teaching learning process
- To understand contemporary issues in adequate manners.
- To speedily interact, and communicate with the students.

Major tools Used in ICT learning process:

- Computer- laptop
- LCD Projector
- Internet
- Various Apps
- Google meet-Zoom
- Google documents, Google form
- Social Media- What's App, YouTube etc.
- Mobile
- Website, Blogs

Where to Use:

- In the classroom
- Out of Classroom

Use of ICT:

The both faculties used ICT tools in the teaching and learning process. The used list of ICT tools is below:

- Online COC course was organized by department. What Sapp's, Google Documents, Google Forms, YouTube, Google Meet, etc. ICT tools have been used.
- The department has been used PPTs.
- What's App group created for the communication and information up gradation the in the year 2021-22 for the class B.A.I, II, III Year Students.
- The both faculties used Google meet for the online classes of all students in the year 2021-22.

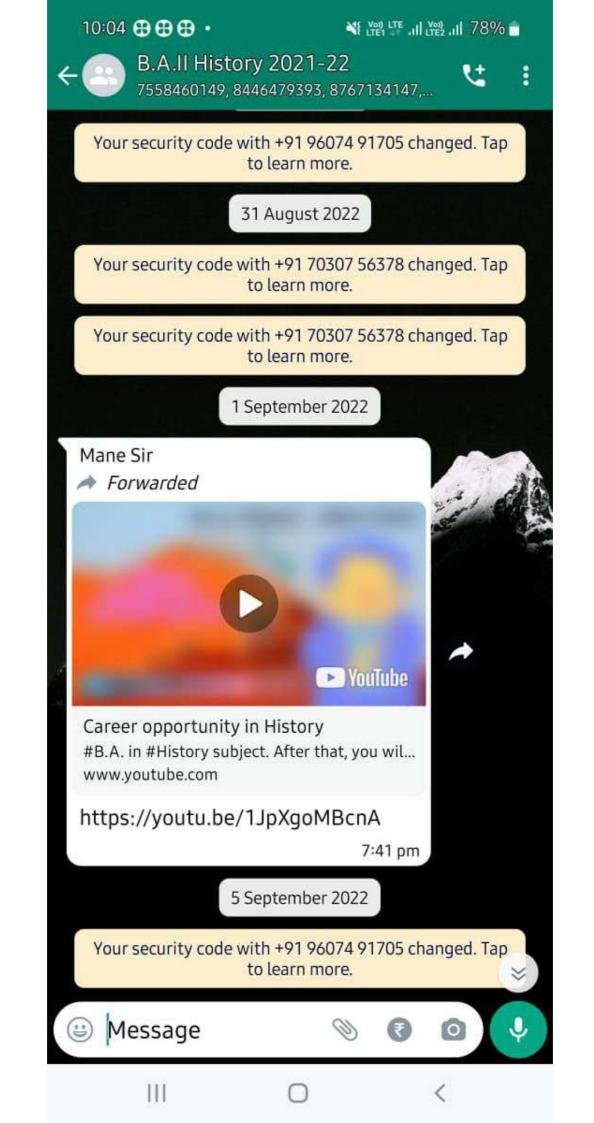
Outcomes of the Activity: -

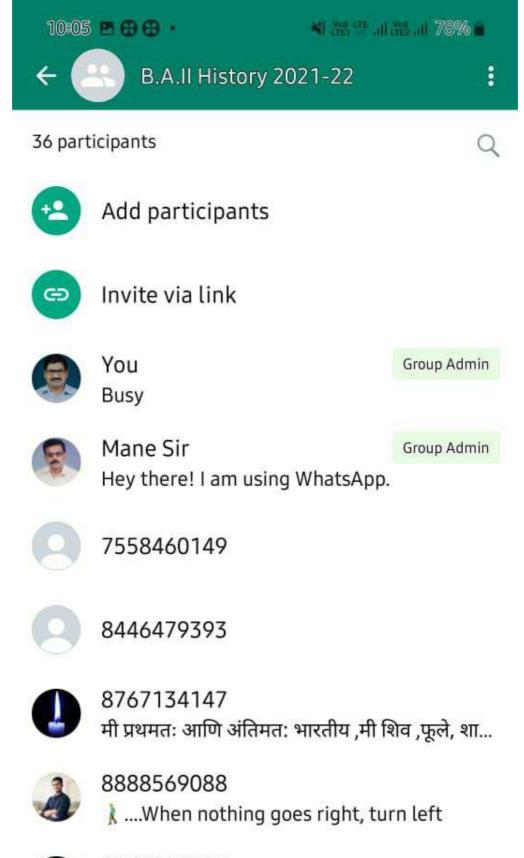
- Internal examinations as well as university level examinations Completed Successfully.
- Students get study material at home through various apps or social media.
- Faculties and students become familiar with ICT tools especially with the social media.

Head

Department of Political Science Shri, Vijaysinha Yadav College

Peth Vadgaon, Dist. Kolhapor







9132868786

Jindagi me agar kuch such me pana he aor...



9325041317

VCRICKET LOVER **V**



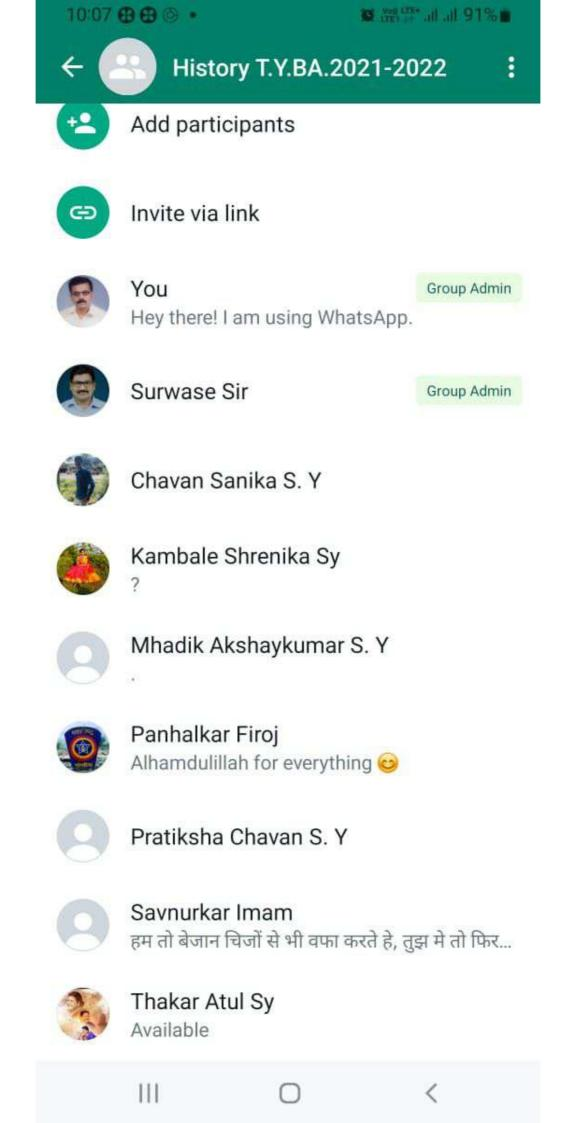
9545596150

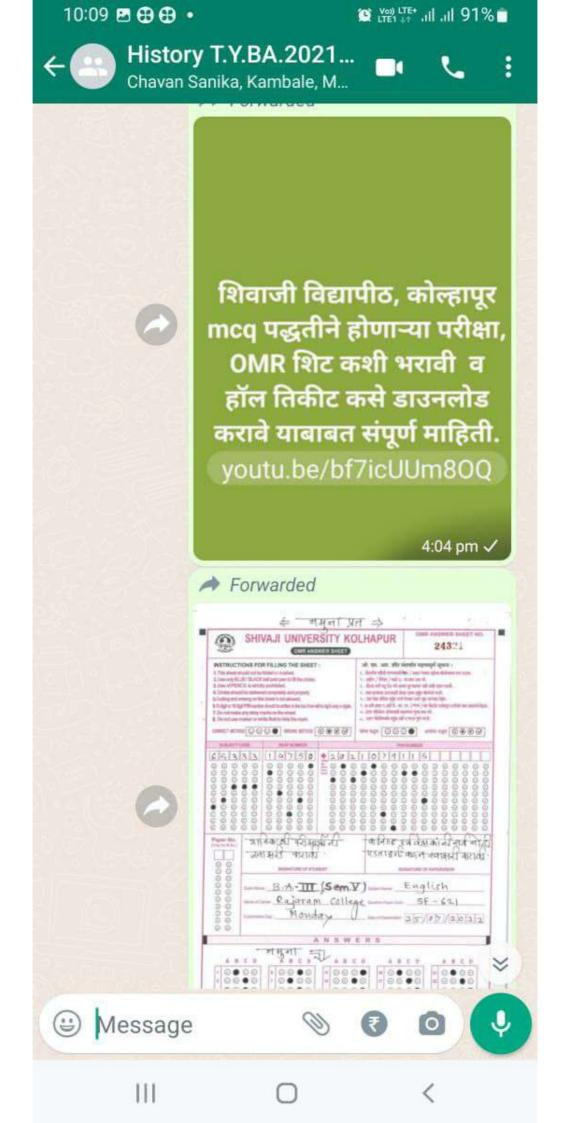
i dan't haliawa in Luck haliawa in mahadaw











Shri Shahu Shikshan Prasarak Seva Mandal's

Shri Vijaysinha Yadav College, Peth Vadgaon Department of BOTANY

Report on use of ICT (2021-22)

Mr. D. G. Jagtap

The ICT (Information and Communication Technology) is the modern method of learning by students in the education system. It is used worldwide by students and teachers for understanding every aspect of education nowadays. ICT includes computers, the internet, and electronic delivery systems. I conduct the lectures by using Power point Presentations on LCD projectors so that students can understand more clearly by watching the actual images and photographs of any concerned topic. Usually, I Show Videos of topics, practical procedures, and several concepts to make students understand these aspects related to any theory or practical. I worked from home during the lockdown period and conducted lectures from home. Lectures were conducted on Zoom and Google Meet platforms. The link for online lectures I sent on Whats app groups. The links to my Whats app groups are as follows.

Sr. No.	Class	Link to Whats app group (Botany Department)	
1	B. Sc. I	https://chat.whatsapp.com/GI5ik0Mr8qg63CD8QebZwJ	
2	B. Sc. II	https://chat.whatsapp.com/DT1szKfumyl9avGbtd2Ln3	
3	B. Sc. III	https://chat.whatsapp.com/L3K59FeFS9435ptyerdZhV	

The messages for lectures, notes, notices, etc. were sent on these Whats app groups. The Power Point presentations were shared in the Zoom and Google Meet. This was only possible because of ICT. For online practicals, videos were shared or links to the videos on YouTube were given. Notes of the taught topic were sent on Google Classroom. For the evaluation, tests were conducted by using Google forms.

Sr. No.	Class	Link to Google Classroom
2	B. Sc. II	https://classroom.google.com/c/NDQwMDQxNTAxMTg5?cjc=ctlljzk
3	B. Sc. III	https://classroom.google.com/c/NDg2MTIyNTA1NDRa?cjc=em6qrmc

Dr. Kranti A. Patil

For a better understanding of the Botanical concepts, I conduct the lectures by using Power Point Presentations on an LCD projector. Frequently, I Show Videos of subject topics, practical demos (procedures), and various concepts related to theory and practicals. The Power Point presentations were shared on the Zoom and Google Meet platforms. For online practicals, videos were shared or links to the videos on YouTube were made available for students. Notes of the taught topic were sent on Google Classroom. For the evaluation, Assignments were assigned on Google meet.

During the lockdown period, offline classes were prohibited; in this pandemic, online lectures were conducted through Zoom and Google Meet platforms to complete the syllabus. The link for online lectures I sent on departmental Whats app groups.

Sr. No.	Class	Link to Whats app group (Botany Department)	
1	B. Sc. I	https://chat.whatsapp.com/GI5ik0Mr8qg63CD8QebZwJ	
2	B. Sc. II	https://chat.whatsapp.com/DT1szKfumyl9avGbtd2Ln3	
3	B. Sc. III	https://chat.whatsapp.com/L3K59FeFS9435ptyerdZhV	

In the modern education system, information and communication technology is widely used by everyone. ICT includes computers, the internet, and electronic delivery systems. Teaching and learning no longer depend on printed materials. For this, I used modern methods of ICT. I conduct most of the lectures by using Power Point Presentations on LCD projectors so that students can understand more clearly by watching the actual images and photographs of any concerned topic. I have Showed Videos of some of the techniques, procedures, or activities to make students understand the handling and practical aspects related to any theory or practical. During the lockdown period, we worked from home and conducted lectures from home. The online timetable was given for the students and lecturers were conducted accordingly. Lectures were conducted on Zoom and Google Meet. The link to online lectures was sent on Whats app. Also, the messages for any notice, Notes, etc was sent on Whats app. This was only possible because of ICT. For conducting the lectures and practicals during the lockdown, I used presentations, Screenshots, etc which were shared with students during the lecture. For online practicals, videos were shared or link to the videos on YouTube was given. Notes of the taught topic were sent on Whatsapp, Google classroom, etc. For the evaluation, tests were conducted by using Google forms.

Dr. S. S. Bhosale

For a better understanding of the Botanical concepts, I conduct the lectures by using PowerPoint Presentations on an LCD projector. Frequently, I Show Videos of subject topics, practical demos (procedures), and various concepts related to theory and practicals. The PowerPoint presentations were shared on the Zoom and Google Meet platforms. For online practicals, videos were shared or links to the videos on YouTube were made available for students. Notes of the taught topic were sent on Google Classroom. For the evaluation, Assignments were assigned on Google meet. And quizzes were conducted using Google forms.

During the lockdown period, offline classes were prohibited; in this pandemic, online lectures were conducted through Zoom and Google Meet platforms to complete the syllabus. The link for online lectures I sent on departmental Whats app groups.

Sr. No.	Class	Link to Whats app group (Botany Department)	
1	B. Sc. I	https://chat.whatsapp.com/GI5ik0Mr8qg63CD8QebZwJ	
2	B. Sc. II	https://chat.whatsapp.com/DT1szKfumyl9avGbtd2Ln3	
3	B. Sc. III	https://chat.whatsapp.com/L3K59FeFS9435ptyerdZhV	

In the modern education system, information and communication technology is widely used by everyone. ICT includes computers, the internet, and electronic delivery systems. Teaching and learning no longer depend on printed materials. For this, I used modern methods of ICT. I conduct most of the lectures by using PowerPoint Presentations on LCD projectors so that students can understand more clearly by watching the actual images and photographs of any concerned topic. I have Showed Videos of some of the techniques, procedures, or activities to make students understand the handling and practical aspects related to any theory or practical. During the lockdown period, we worked from home and conducted lectures from home. The online timetable was given for the students and lecturers were conducted accordingly. Lectures were conducted on Zoom and Google Meet. The link to online lectures was sent on Whats app. Also, the messages for any notice, Notes, etc was sent on Whats app. This was only possible because of ICT. For conducting the lectures and practicals during the lockdown, I used presentations, Screenshots, etc which were shared with students during the lecture. For online practicals, videos were shared or link to the videos on YouTube was given. Notes of the taught topic were sent on Whats app, Google classroom, etc. For the evaluation, tests were conducted by using Google forms.

Mr. R. P. Minchekar

For a better understanding of the Botanical concepts, I conduct the lectures by using PowerPoint Presentations on an LCD projector. Frequently, I Show Videos of subject topics, practical demos (procedures), and various concepts related to theory and practicals. The PowerPoint presentations were shared on the Zoom and Google Meet platforms. For online practicals, videos were shared or links to the videos on YouTube were made available for students. Notes of the taught topic were sent on Google Classroom. For the evaluation, Assignments were assigned on Google meet. And quizzes were conducted using Google forms.

During the lockdown period, offline classes were prohibited; in this pandemic, online lectures were conducted through Zoom and Google Meet platforms to complete the syllabus. The link for online lectures I sent on departmental Whats app groups.

Sr. No.	Class	Link to Whats app group (Botany Department)	
1	B. Sc. I	https://chat.whatsapp.com/GI5ik0Mr8qg63CD8QebZwJ	
2	B. Sc. II	https://chat.whatsapp.com/DT1szKfumyl9avGbtd2Ln3	
3	B. Sc. III	https://chat.whatsapp.com/L3K59FeFS9435ptyerdZhV	

In the modern education system, information and communication technology is widely used by everyone. ICT includes computers, the internet, and electronic delivery systems. Teaching and learning no longer depend on printed materials. For this, I used modern methods of ICT. I conduct most of the lectures by using PowerPoint Presentations on LCD projectors so that students can understand more clearly by watching the actual images and photographs of any concerned topic. I have Showed Videos of some of the techniques, procedures, or activities to make students understand the handling and practical aspects related to any theory or practical. During the lockdown period, we worked from home and conducted lectures from home. The online timetable was given for the students and lecturers were conducted accordingly. Lectures were conducted on Zoom and Google Meet. The link to online lectures was sent on Whats app. Also, the messages for any notice, Notes, etc was sent on Whats app. This was only possible because of ICT. For conducting the lectures and practicals during the

lockdown, I used presentations, Screenshots, etc which were shared with students during the lecture. For online practicals, videos were shared or link to the videos on YouTube was given. Notes of the taught topic were sent on Whats app, Google classroom, etc. For the evaluation, tests were conducted by using Google forms.

Department of Botany Shri. Vijaysinha Yadav College Peth Vadgaon, Dist. Kolhapur. Shri. Vijaysinha Yadav College Peth Vadgaon, Dist. Kolhapur. B. Sc. 1 2021-22

Follow this link to join my WhatsApp group: https://chat.whatsapp.com/GI5ik0Mr8qg63CD8QebZwJ

C. B.Sc. 2 2021-22

Follow this link to join my WhatsApp group: https://chat.whatsapp.com/DT1szKfumyl9avGbtd2Ln3

D. B.Sc.3 2021-22

Follow this link to join my WhatsApp group: https://chat.whatsapp.com/L3K59FeFS9435ptyerdZhV

Google Meet link D. G. Jagtap

E. B.Sc.3 2021-22

https://classroom.google.com/c/NDQwMDQxNTAxMTg5?cjc=ctlljzk

F. B. Sc. 2 2021-22

https://classroom.google.com/c/NDg2MTlyNTA1NDRa?cjc=em6qrmc

The image per warn valence to the seat on the bard in fields.

The temps and with relationship (2) client man not found to the file.

Shri Vijaysinha Yadav College, Peth Vadgaon **Department Of Computer Science**

2021-22

Name of Activity: Seminar Activity

Target Group: B.Sc. III

Number of Students Took the Advantage: 37 Students

Name of Organizer: Dept. of Computer Science

In the academic year 2021-2022, Department of Computer Science organized seminars for B.Sc. III students under the able guidance of HOD Miss. S. M. Mohite.

The seminars were supervised by Miss. P. S. Patil and Miss S.Y.Bhore. Students nicely presented their topics on Google meet platform with power point presentations.

Abhishek Dhavale

Meeting URL: https://meet.google.com/bpp-ooew-xfi

Topic name- Virtual keyboard



Samiksha Devdiga

Meeting URL: https://meet.google.com/ejf-vbvw-wwg

Topic name- Open handset OHA



Department of Computer Science Shri. Vijaysinha Yadav Coilege Peth Vadgaon, Dist. Kolhapur.

Shri Vijaysinha Yadav College, Peth Vadgaon, Dist: Kolhapur Department of English

Use of ICT in Teaching

Name of Teacher: Dr. Suresh P. Patil

Academic Year: 2021-22

S.N.	Class	Google Classroom Link	WhatsApp Group Link
1	B.A.II [Optional English] Partition Literature	https://classroom.google.com/c/NDM wNzM4MjkwMDk5?cjc=gi6q52b	https://chat.whatsapp.co m/EuYepsoLGSIEpqRy PhdIBP
2	B.A.III [Special English] Introducti on to Literary Criticism	https://classroom.google.com/c/MjI3M jU2MTA3NjM1?cjc=z5avepb	https://chat.whatsapp. com/Hpqg9ldkuJnIy5y Ohn6NwX
3	B.A.III [Special English] English Drama	https://classroom.google.com/c/NDMz ODEwOTY2Nzgz?cjc=ruyv7wz	https://chat.whatsapp. com/Hpqg9ldkuJnIy5y Ohn6NwX
4	B.A.III [Special English] English Novel	https://classroom.google.com/c/NDM wNzM4NTMwODky?cjc=pkockrv	https://chat.whatsapp. com/Hpqg9ldkuJnIy5y Ohn6NwX

Call.

Department of English Shri. Vijaysinha Yadav College Peth Vadgaon, Dist. Kolhapur. 12:11 🕓

© 101 Yea *4611 ...1






:










 \triangleleft

Head
Department of English
Shri. Vijaysinna Yadav College
Peth Vadgaon, Dist. Kolhapur.

12:11 🕲









Share with your class...





Suresh Patil 17 Jun

:

Unit Test. II

0 1 attachment

Add class comment



Suresh Patil 17 Mar

:

The Guide by R.K.Narayan

https://www.google.com/url?sa=t&source =web&rct=j&url=https://m.imdb.com/title /tt0059246/&ved=2ahUKEwip7N25oMz2 AhVmlNgFHQLBDIMQFnoECG8QAQ&usq=





People

 \equiv





Head
Department of English
Shri. Vijaysinha Yadav College
Peth Vadgaon, Dist. Kolhapur.

12:12 🛇

=









Share with your class...



Suresh Patil 16 Jun :

Unit Test-II

0 1 attachment

Add class comment



Suresh Patil 8 May

Study Material

0 4 attachments

Add class comment

Stream



Classwork



People

 \equiv

 \subset

 \triangleleft

Pall

Head
Department of English
Shri. Vijaysinha Yadav College
Peth Vadgaon, Dist. Kolhapur.

Shri Vijaysinha Yadav College, Peth Vadgaon

Department of English

Dr. Amar Lahu Powar

ICT Use Information

Sr.No	ICT	Link	Class
	Device		
01	Whats up Group	https://chat.whatsapp.com/LwxoM2VW2KIHXmjEKqz JS6	B. A. I – 2020-2021
02	Group	https://chat.whatsapp.com/LqwR1Rq6cjXHizfxcJwiu	B.A.II-2020-2021
03		https://chat.whatsapp.com/J9FG01rsCHTI2fZ716kadT	B.A.IOpt 20-21
04		https://chat.whatsapp.com/HtFZ6BxKHGn5A1mCmCO	B.A.II opt 2020- 2021
05		https://chat.whatsapp.com/DdszVMkGOLTL3LH8DmT 9v	B.A.IIII Compulsory English 2020-2021
06		https://chat.whatsapp.com/L2E56wRSbVv9950Jv54R4	English department 20-21
07		https://chat.whatsapp.com/FMOTGxrGSyVj7MtpDP9ShH	B.A.II Com Eng 21-22
08		https://chat.whatsapp.com/H6ymiOTGMreHzr39Dazxrz	B.A.I English-opt 21-22
09		https://chat.whatsapp.com/BcOENiTOVI15IONhzXBNXE	B.A.III Compulsory 21-22
10		https://chat.whatsapp.com/LHF9ayLVALAOOHJHLX ALX8	B.A.IIOptional 21-22
11		https://chat.whatsapp.com/GTCFSVWrgzYGFX4isCgV	B.A.I 2021-2022
12		https://chat.whatsapp.com/CLnqS808CSr4CISh1Zkk1Z	English Department 21-22
	Google Classroom		
01		hnwn4it	B.A.II 20-21 Compulsory English
02		6plctia	B.A.III 20-21 compulsory English
03		5coshpm	B.A.III 19-20 Compulsory English
04		txlzlpj	B.A.II 19-20 Compulsory

			English
05		krevq3c	B.A.I optional English 19-20
06		jgb5woh	B.A.III English Department 20-21
07		r3lqaz3	B.A.III English Department 19-20
8		4ogqocj	B.A.II optional 19-20
	You tube channel	Views of the you tube channel are as on 08 May 2022	
01	219 views	https://www.youtube.com/watch?v=_glmBcM4T20&t= 115s	Comedy of Errors
02	449 Views	https://www.youtube.com/watch?v=X0RAndw38jM&t= 17s	Interview Skills
03	6200 views	https://www.youtube.com/watch?v=837o6Q4rHmg	A real God Smile
04	141 views	https://www.youtube.com/watch?v=pnxDD_ILAUg&t= 126s	Characteristics and Definition of Language
05	643 Views	https://www.youtube.com/watch?v=kTgXt-fMjbk	Literature and Cinema
06	174 Views	https://www.youtube.com/watch?v=VMjf1TqieFs&t=12 8s	Language and Linguistics
07	592 views	https://www.youtube.com/watch?v=KyNCbfeZ3IY&t= 231s	Interview Skills
08	912 Views	https://www.youtube.com/watch?v=sw7f6s40D5o&t=4 4s	S.Y.B.A. Compulsory English
09	1100 Views	https://www.youtube.com/watch?v=KRGretjJDL8&t=5	I Shall Return to this Bengal
10	1800 views	https://www.youtube.com/watch?v=5XnJCDOOrAg&t= 18s	B.A.III English Compulsory
		Total views on the 08 May 2022 -12230	

Dr. A. L. Powar

Head
Department of English
Shri. Vijaysinha Yadav College
Peth Vadgaon, Dist. Kolhapur.

Shri Vijaysinha Yadav College, Peth Vadgaon, Dist: Kolhapur Department of English

Use of ICT in Teaching

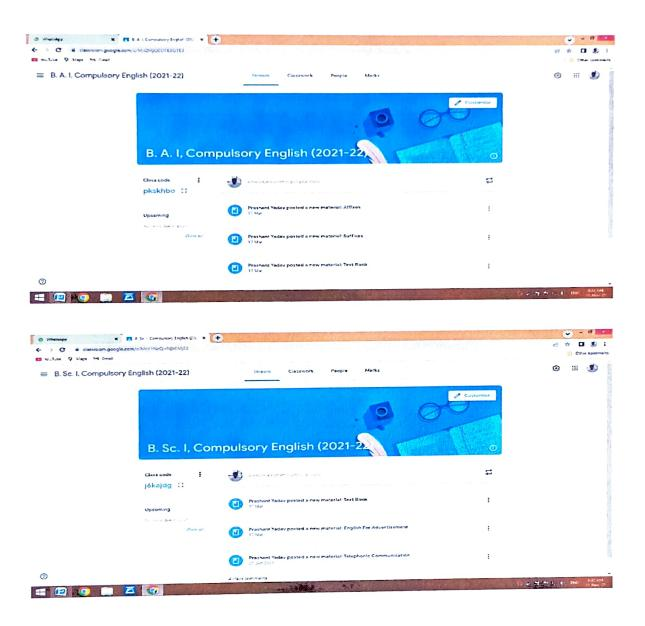
Name of Teacher: Dr. Prashant P. Yadav

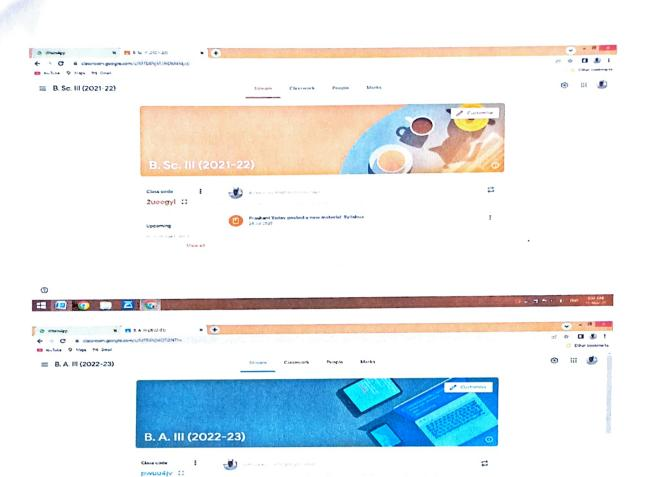
Academic Year: 2021-22

S.N.	Class	Google Classroom Link	WhatsApp Group Link
1	B.A.I [Compuls ory English]	https://classroom.google.com/c/MjI2 MjQ00TE20TE3	https://chat.whatsapp.co m/JGgm9xlrEb443HuO ey5Sab
2	B.Sc.I [Compuls ory English)	https://classroom.google.com/c/MzY1 NzQwNjk0MjE2	https://chat.whatsapp. com/JDnncJKvH7mAA MOzXl3bHC
3	B.A.III English Poetry	https://classroom.google.com/c/MTE4 NjI4OTI3NTIw	https://chat.whatsapp. com/JBWbSJAvWxHC Au7czuaueC
4	B. Sc.III Compui sory English	https://classroom.google.com/c/MT E4NjM3NDM4Mjc0	https://chat.whatsapp. com/F2fDgN0PYA58Rl qCuOjZey

(F.P. Yadar)

Head
Department of English
Shri. Vijaysinha Yadav College
Peth Vadgaon, Dist. Kolhapur.





Prashant Yaday posted a new/material: The Retreat



3

between the said

Shri.Vijaysinha Yadav College, Peth Vadgaon Department of Hindi

WhatsApp Google Classroom and You Tube Link

Sr.No	Event	Link	
1	Google	https://classroom.google.com/c	
	Classroom		
2.	Google	https://classroom.google.com/c/NDg1MzMw	
	Classroom		
2	B.A.I	https://chat.whatsapp.com/LsH9WcZ93ut6ajYRb4Iwox	
	Whatsapp		
3	B.A.II	https://chat.whatsapp.com/DylMK3wZAC91MCnd0LkgMf	
	Whatsapp		
4	B.A. III	https://chat.whatsapp.com/Hm5lkxZzd6CF9nBnUsLYe3	
	Whatsapp		
5	You Tube	https://youtu.be/lBVqo-E39mA	
	Links	https://www.youtube.com/watch?v=zAYxR2vJY1k	
		https://youtu.be/bEwTICgODFk	
		https://www.youtube.com/watch?v=SmYZuYfB3cE	
		https://youtube.com/channel/UCFqwQCsTfW4d9KqrN9OqWiQ	
		https://youtu.be/AakTuMlbwmU	





Dr. Munesh Kumar

Dr. Seema Mathur



Description

X

हिंदी-मराठी गजल: स्वरूप, संवेदना एवं प्रस्तुतिकरण

Namdev Jadhav

9 125 11 Jan

Likes Views 2022



Paytm: Secur... Ad·4.5★ FREE

INSTALL

साहित्यिक अनुसंधान के आधुनातन आयाम * (Modern Dimensions o...

257 views · Streamed 3 months ago

V Q ß 1 Dislike Live chat Share 12

Mudhoji College,... SUBSCRIBE 100 subscribers

Comments 1







Comments

-

Remember to keep comments respectful and to follow our Community Guidelines



Add a comment...

Webinar on the topic "Recent trends in Microbiology"

Name of Activity: Webinar on the topic "Recent trends in Microbiology"

Date and time of activity conducted: 28/07/2021; @ 1:15 pm

Target Group: B.sc. I, II and III year Microbiology Students

Name of Organizer: Department of Microbiology


Name of the Resource Person: Dr. A.M.Deshmukh Sir, President Microbiologist Society India.

Short description of activity conducted:

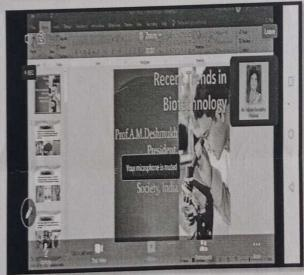
Department of Microbiology organized National Webinar on "Recent trends in Microbiology". Dr. A.M. Deshmukh sir, president Microbiologist Society India was the resource person for this webinar. Sir delivered a lecture on 'Recent trends in Microbiology' on the zoom platform. Near about 80 participants were joined for this webinar through zoom meetings.

Dr. A.M. Deshmukh Sir nicely explained about the recent research trends in Microbiology and biotechnology. Sir also inspired students for future education in Microbiology.











Department of Microbiology Shri. Vijaysinha Yadav College Peth Vadgaon, Dist. Kolhapur

H

SHRI VIJAYSINHA YADAV COLLEGE, PETH VADGAON DEPARTMENT OF MICROBIOLOGY

YEAR 2021-2022

Use of ICT

Information and Communication play an essential role for every student in their education; the purposes of ICT for students are to enable them to acquire the skills that needed for the future higher studies or the digital world, which then help them to easily get a job in future. Besides, the critical thinking and analytic skill are needed for students in their future.

Department use ICT with the purpose to promote those thinking and skills of students by self developing. Thus, student will no longer depends on the teacher anymore as it would transform the classroom environment from teacher- centric to student-centric learning. Department provides computer access to the students with Internet facility for their educational purposes. Students were free to access the internet for study purposes, project work and research work.

Firstly, independent access for the students to their education can be improved by the computer. Secondly, enable the student who needs a special educational to accomplish working task at their own pace. In addition, with the help of ICT, students can communicate more easily for those who with profound and multiple learning difficulties. Furthermore, students can be motivated to use the internet

ICT has the ability to connect the things that learned in the classroom to contexts that familiar to the students. For instance, through the videos and video clips observe the scientist working in environment which they cannot have access. This method helps students to visualize the concepts that had learned to apply in real situations. Department organized video lectures with the use of LCD projectors.

With the help of ICT, the process of teaching by the teachers to students and the learning process of students will become more advanced and effective.

Mrs. Rasika Petkar

Shri. Vijaysinha Yaday College Peth Vallastro Piology College